

ANNUAL GENERAL MEETING

FY 2016 - 2017 Wednesday 22 November 2017



















Westgold - Corporate Profile



Corporate structure (ASX:WGX)			
Issued Shares	320.8 million		
Share Price	A\$ 1.85		
Market Cap	~A\$ 595m	At 1 Nov 2017	
Avg. Liquidity	0.6 m shares per day	711100 2017	
Net Cash & Working Capital	~ A\$32 m		
Corporate Debt	Nil – gold prepay	At 21 Nov	
Enterprise Value	~A\$ 555m	2017	

Major Shareholders		
Blackrock	10.3%	
APAC Resources Ltd (HK1104)	8.7 %	
Ruffer LLP	7.6 %	
Board & Management	5.3%	
Van Eck	5.3%	

Board		
Non-executive Chairman	Peter J. Newton	
Managing Director	Peter G. Cook	
Director of Operations	Steve Norregaard	
Non-Executive Director	Peter B. Schwann	
Non-executive Director	Fiona J. Van Maanen	
Company Secretary	David Okeby	

Executive		
COO - Murchison Region	Grant Brock	
COO - Kalgoorlie Region Paul Hucker		
Chief Financial Officer	Scott Balloch	
Chief Geologist	Jake Russell	
Investor Relations - Manager	Roderick Corps	

Gold Hedging		
~100,000 oz @ A\$1640	Flat Forward	
20,000 oz @ 1,250oz del. per month	Gold Pre-pay	

A Positive first year as a listco



Financials – 30 June Year End Revenue A\$ 437 million (up 43.5%) Cash Flow A\$ 75.6 million (up 52%) Gross Profit A\$ 31.5 million Net Profit Before Tax A\$ 24.6 million (up 185%) Net Profit After Tax A\$ 15.8 million (up 177%) Cash & Cash Equiv. at year end A\$ 67.1m Capital Investment during year A\$123 million 1:5 Bonus Option (in lieu of div.) ~ 6% yield equiv.



Westgold – The new force in Australian Gold Production







5 Processing Plants – 6.5mtpa of capacity.

10 open pits (another 10 in pipeline more)

4 underground mines (another 5 planned)

16+ million ounce resource base

3.38 m ounce ore reserve

~267,000 oz in 2016/17 going above 400,000 oz pa.







Gold Production Profile – Purely West Australian




1.8 million tpa



1 million tpa



1.2 million tpa



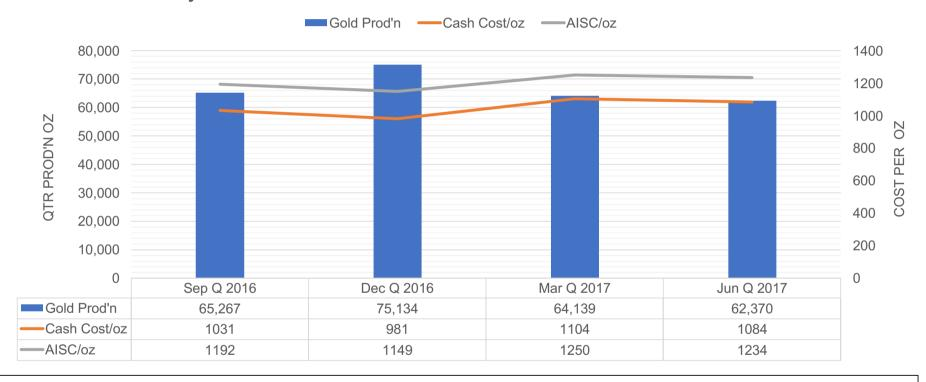
1.2 million tpa



Gold Production Profile – Westgold Group FY2017



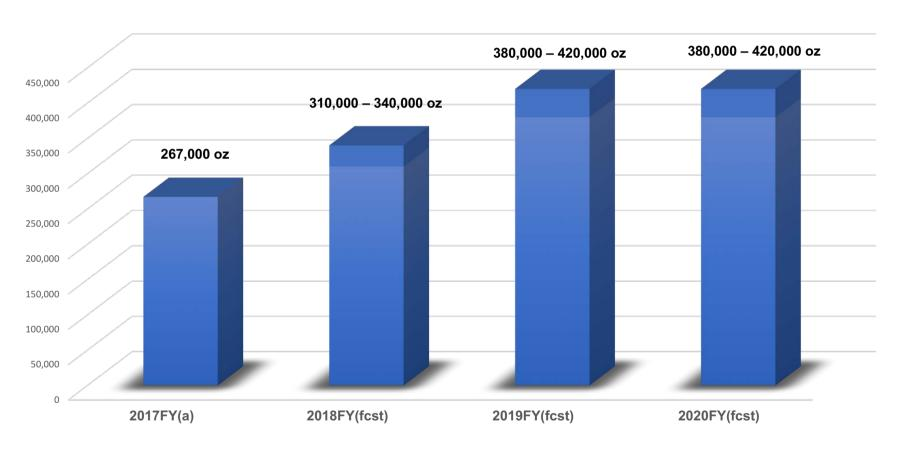
Quarterly Gold Prod'n and A\$ Costs



Gold Production of 266,910 oz ;
Cash Cost of A\$1047/oz, AISC of A\$1204/oz
Average Sales Price of A\$1640/oz, Average Margin A\$436/oz

Growth in Annual Gold Output





Future AISC (forecast) (A\$1,220/oz - A\$1,270/oz)

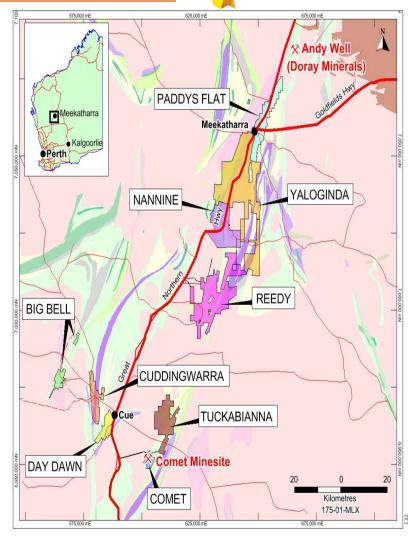
CMGP – The Main Project





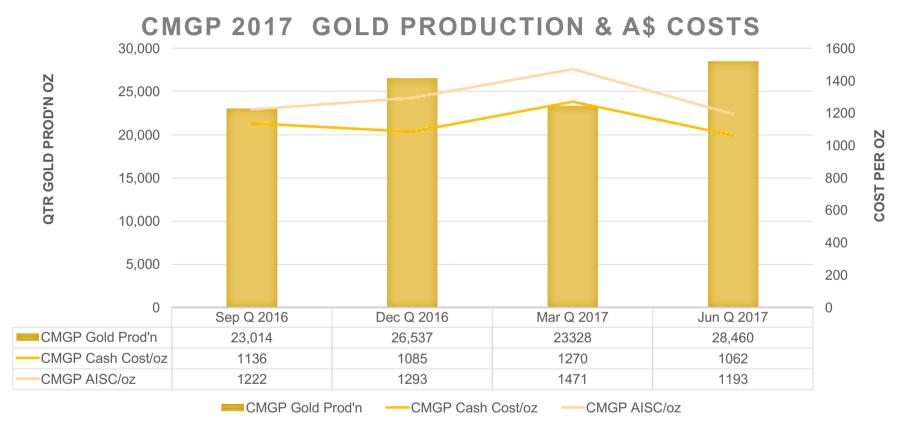
WESTGOLD RESOURCES LIMITED

Central Murchison Gold Project



Central Murchison Gold Project (CMGP)

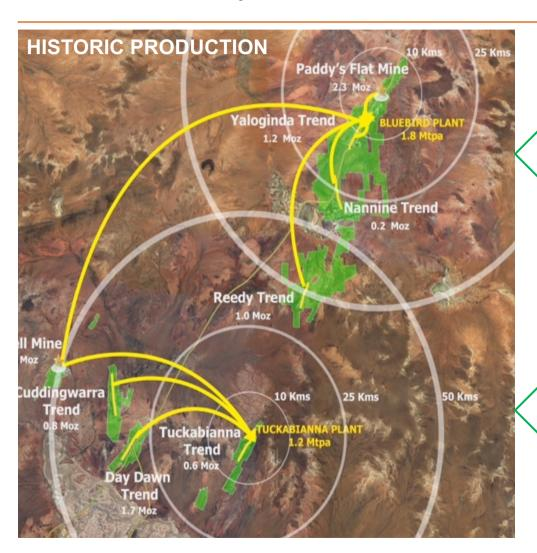




101,339 oz for Calendar 2017, Q1 2018 was 30,428 oz

CMGP – The Main Project



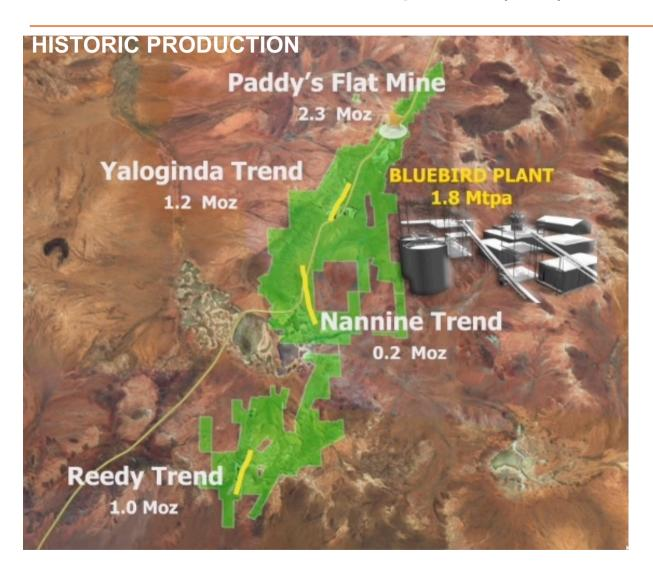


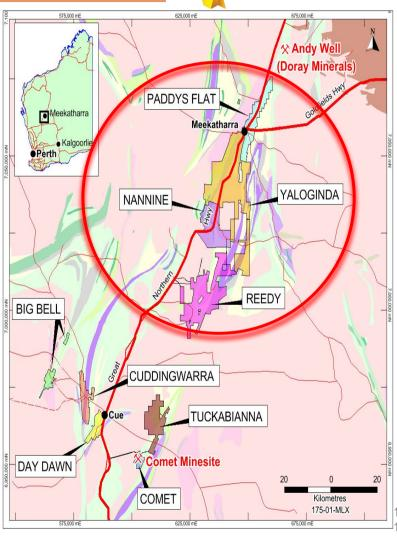
Meekatharra Gold Operations (MGO)

Cue Gold Operations (CGO)

CMGP – Meekatharra Gold Operations (MGO)




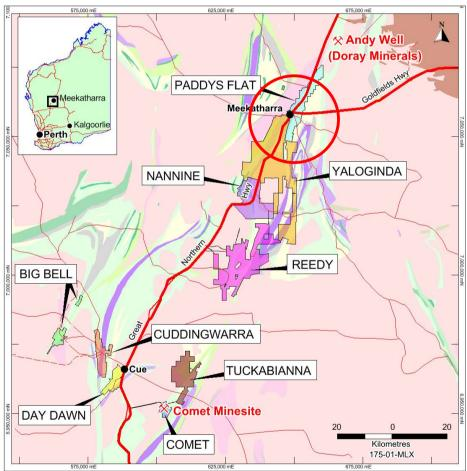




MGO (GMGP) - The Paddy's Flat Mine

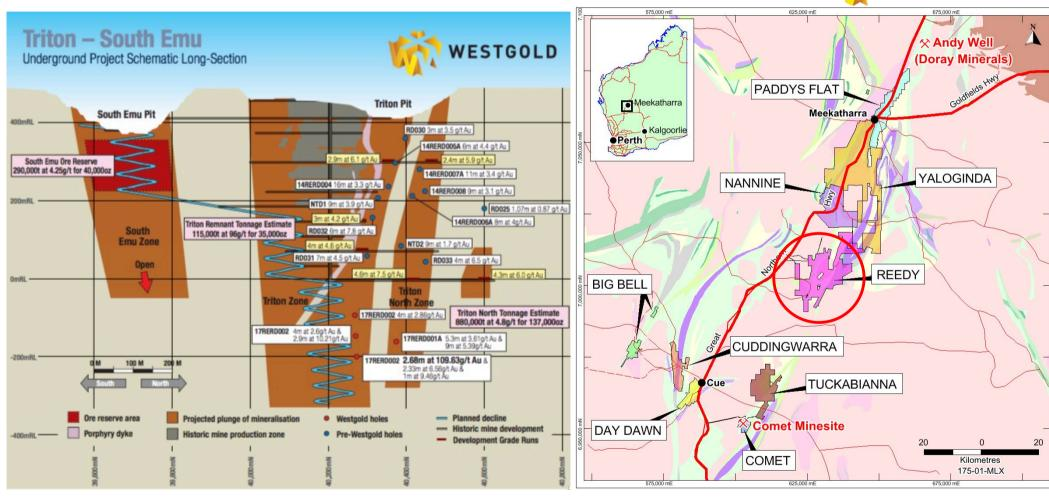






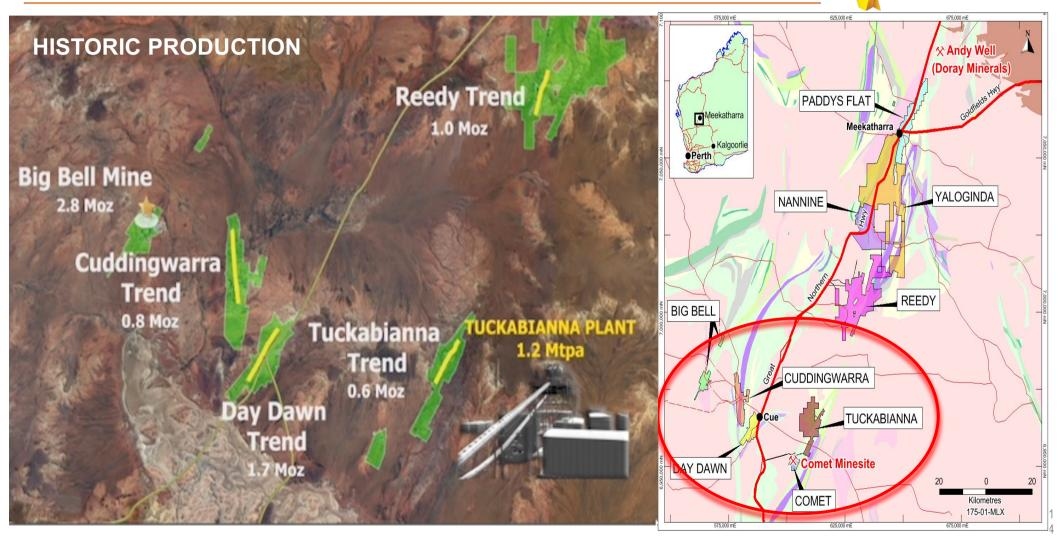
MGO (GMGP) - Reedy's Mining Centre





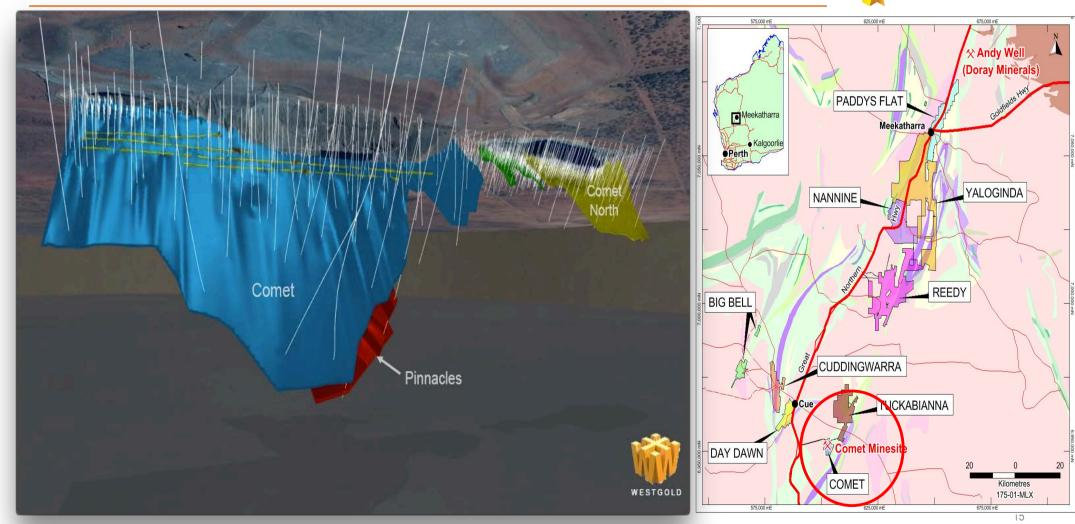
CMGP – Cue Gold Operations (CGO)





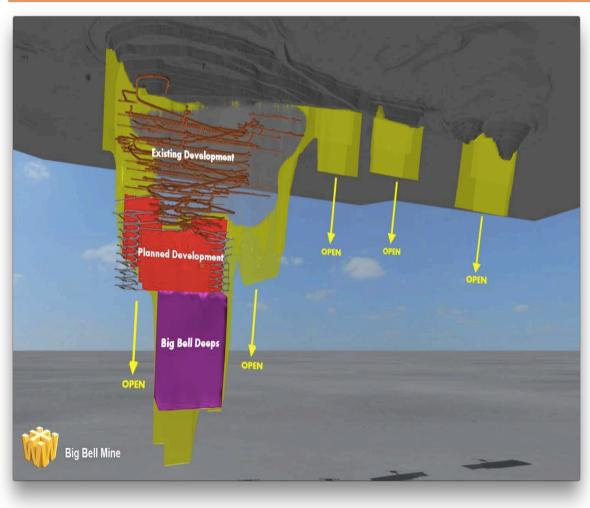
CGO – Comet Gold Mine

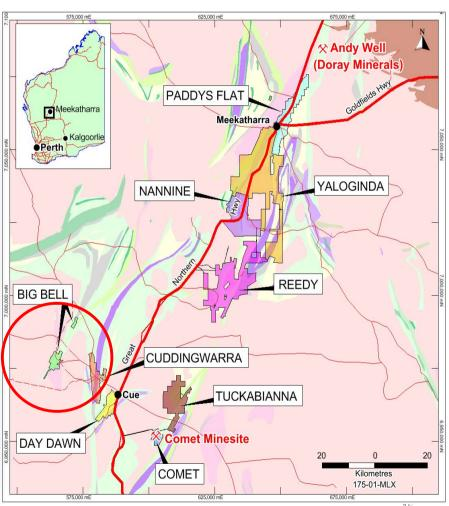




CGO – The Big Bell Mine



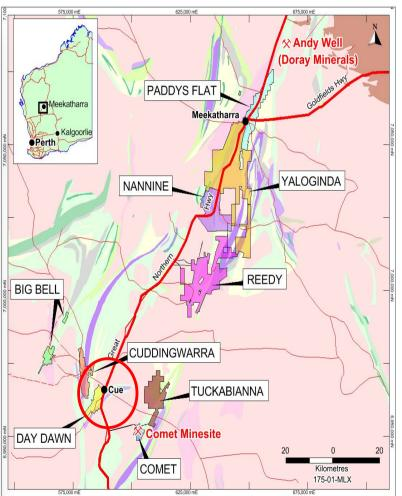




CGO – The Great Fingall Mine Complex







Fortnum Gold Project (FGP)







First Full quarter of commissioning on LG

7,981 oz's produced

Targeting a steady state blended feedstock of :

Open Pit Ore Underground Ore Low Grade

500,000tpa @ 1.7g/t 360,000 tpa @ 3.5g/t 140,000 tpa @ 1.0g/t

Annual Feed

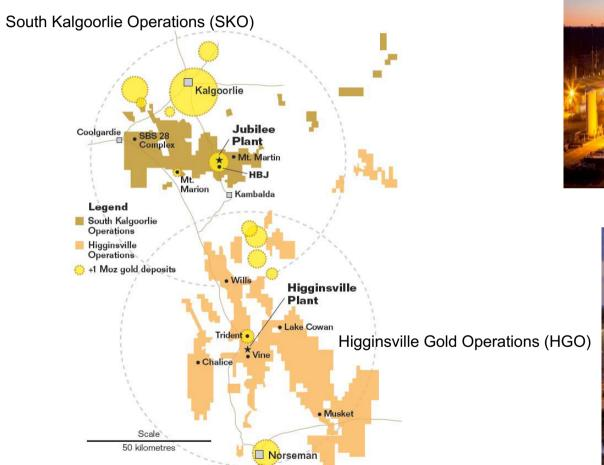
1,000,000 @ 2.23 g/t

Recovered Oz (95%) ~ 70,000 oz per annum



Eastern Goldfields Projects







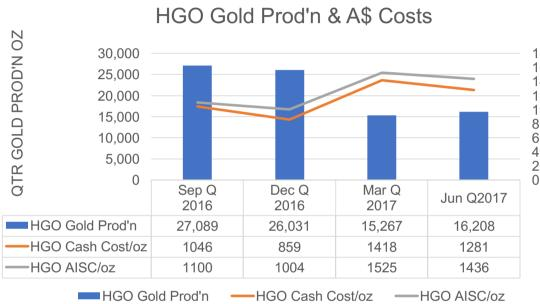
1.2 million tpa CIL Plant



1.3 million tpa CIL Plant

Higginsville Gold Operations






1800 1600 ZO 1400 O 1200 H 1000 B 800 L 600 A 400 C 200 O

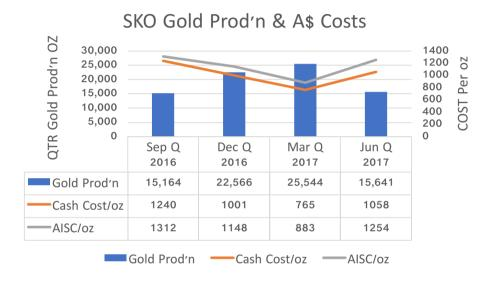
Production of 84, 595 oz in 2017 FY

Steady State Production 70,000oz per annum (unless plant upgrade commenced)



South Kalgoorlie Operations (SKO)





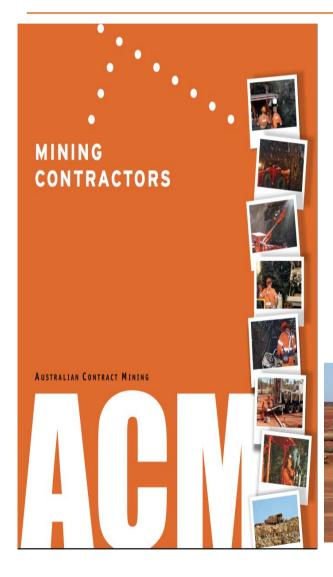
Production of 78,915 oz in 2017 FY

Directly Attributable Steady State Production 60,000oz per annum



Ahead of the game – Owner Operator





- The acquisition of Australian Contract Mining Private Specialist Underground Mining Contractor
- Lower our unit costs to the lowest possible.
- Have inherent flexibility to change and vary scopes of work.
- All the gear fleet and people to handle our expansions.
- A stronger balance sheet for external/third party works.



Total Gold Inventory by JORC Category & Project



WESTGOLD RESOURCES LIMITED Gold Division Mineral Resource Statement - Rounded for Reporting 30/6/17			
Project	k Tonnes	Grade	k Ounces Au
MEASURED			
CMGP	613	2.02	40
FGP	-	-	-
HGO	1,939	2.85	177
SKO	1,173	3.43	130
Sub-Total	3,725	2.90	347
INDICATED			
CMGP	68,187	2.21	4,851
FGP	17,138	1.68	924
HGO	20,283	1.90	1,240
SKO	30,428	2.13	2,086
Sub-Total	136,036	2.08	9,101
INFERRED			
CMGP	53,077	2.09	3,569
FGP	7,192	2.05	473
HGO	10,805	1.93	669
SKO	26,409	2.12	1,801
Sub-Total	97,483	2.08	6,512
TOTAL			
CMGP	121,877	2.16	8,460
FGP	24,330	1.79	1,398
HGO	33,026	1.97	2,087
SKO	58,011	2.15	4,016
Grand Total - GOLD	237,244	2.09	15,959

WESTGOLD RESOURCES LIMITED Gold Division Mineral Reserve Statement - Rounded for Reporting 30/6/17			
Project	k Tonnes	Grade	k Ounces Au
PROVEN			
CMGP	211	2.00	14
FGP	-	-	-
HGO	70	3.33	7
SKO	270	1.59	14
Sub-Total	550	1.97	35
PROBABLE			
CMGP	27,475	2.61	2,309
FGP	5,674	1.76	321
HGO	9,004	1.66	479
SKO	3,373	2.19	238
Sub-Total	45,526	2.29	3,346
TOTAL			
CMGP	27,686	2.61	2,322
FGP	5,674	1.76	321
HGO	9,074	1.67	487
SKO	3,643	2.15	252
Grand Total - GOLD	- 46,076	- 2.28	- 3,381

For full details please refer to the announcement "Annual Update – Mineral Resource & Ore Reserve as at 30 June 2017" released by Westgold Resources Limited (ASX:WGX) on 6 September 2017.

Disclaimer





JORC Compliance Statement Competent Persons Statements

The information in this report that relates to Exploration Results and Mineral Resources and Ore Reserves is based on information compiled Mr Jake Russell B.Sc. (Hons) MAIG, Mr Paul Hucker B. Eng (Hons) MAIMM, and Anthony Buckingham B.Eng (Mining Engineering) MAusIMM. All have sufficient experience which is relevant to the styles of mineralisation and types of deposit under consideration and to the activities which they are undertaking to qualify as a Competent Person as defined in the 2012 Editions of the "Australasian Code for Reporting of Exploration Results, Mineral Resources and Ore Reserves (JORC 2012)". All consent to the inclusion in this report of the matters based on his information in the form and context in which it appears. All are full time senior employees of the Company and are eligible to, and may participate in short-term and long-term incentive plans of the Company as disclosed in its annual reports and disclosure documents.

Exploration and Production Target Statements

The information in this report that relates to exploration targets refers to targets that are conceptual in nature, where there has been insufficient exploration to define a Mineral Resource and it is uncertain if further exploration will result in the determination of a Mineral Resource. Production targets and mine designs are presented with the best of the knowledge and situation at this point in time and may change in the future.

General Disclaimer

This presentation has been prepared by Westgold Resources Limited ("Westgold" or the "Company"). It should not be considered as an offer or invitation or inducement to subscribe for or the purchase of any securities in the Company. This presentation contains forecasts and forward looking statements. Such forecasts, projections and information are not a guarantee of future performance, involve unknown risks and uncertainties. Actual results and developments may differ materially from those expressed or implied. Westgold has not audited or investigated the accuracy or completeness of the information, statements and opinions contained in this presentation. Accordingly, to the maximum extent permitted by applicable laws, Westgold makes no representation and can give no assurance, guarantee or warranty, express or implied, as to, and take no responsibility and assume no liability for, the authenticity, validity, accuracy, suitability or completeness of, or any errors in or omission, from any information, statement or opinion contained in this presentation.

This overview of Westgold does not purport to be all inclusive or to contain all information which its recipients may require in order to make an informed assessment of the Company's prospects.

You should conduct your own investigation and perform your own analysis in order to satisfy yourself as to the accuracy and completeness of the information, statements and opinions contained in this presentation before making any investment decision.