Annual General Meeting

WESTGOLD

gold we trus

RE

November 25, 2019

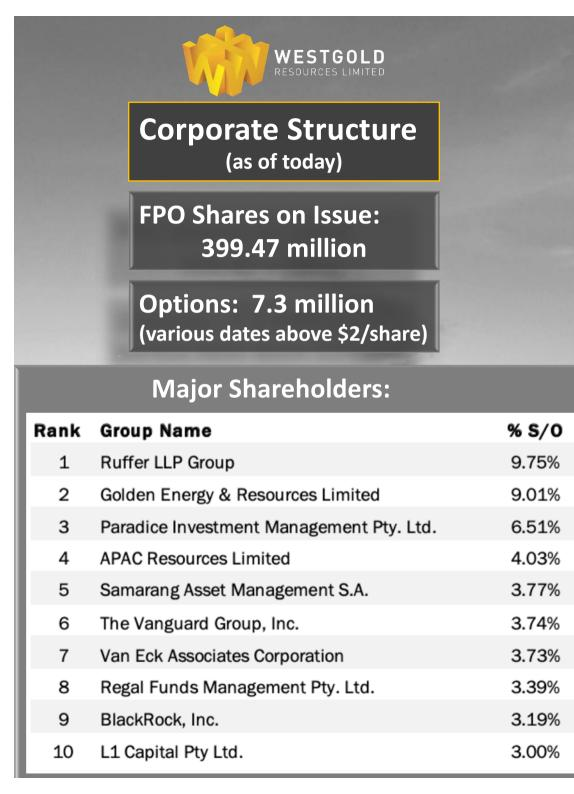
ASX:WGX

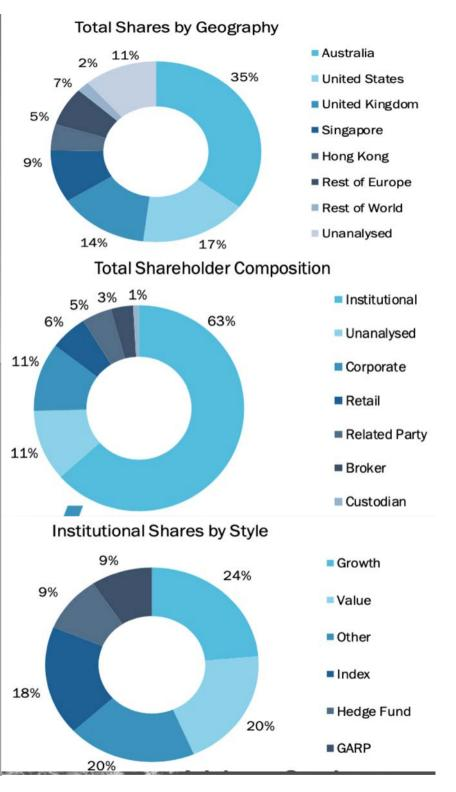
Post AGM Presentation by Managing Director



The year that was FY 2018-2019



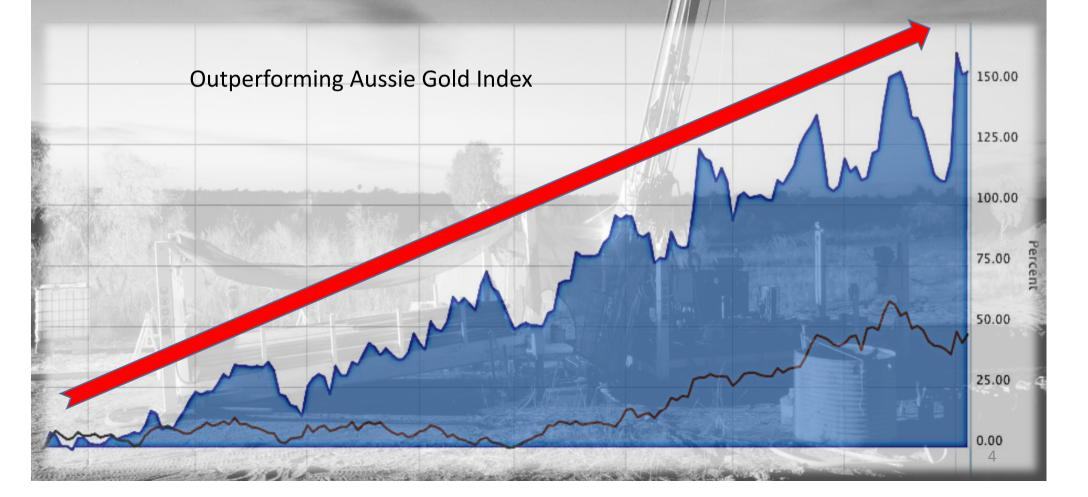




Share Price Performance

WESTGOLD

WGX Share Price up 144% YTD (A\$0.90 - A\$2.20/share) Australian Gold Index (XGD) up 47% YTD



FY 2018-2019 Results



Gold produced of 255,221 ounces at Cash cost (C1) of A\$1,234/oz and and AISC of A\$1,390/oz.

Business rationalisation and maturing Murchison assets results in a massive \$45.88 million turn around in profits.

Growth in Net Asses by 9.3% to \$443.9m despite sales of HGO.

Group cash flow up by 452% to \$81.23 million.

Significant reductions in financing activities with \$20.85m in leasing repayments and reduction in Gold Prepay by approx \$12.5m.

Gold hedges improved and underwrite profitability over next 18 months – today approx 180,000 oz at \$1,879/oz.

Rationalization of the Groups Assets

Focus on Core Business

THE KEEPERS

Murchison Region Assets

Fortnum Gold Opertions

Meekatharra Gold Operations

Cue Gold Operations

THE SELLS

WESTGOLD

SOLD

SOLD

SOLD

Kalgoorlie Region Assets

- South Kalg Gold Operations
- Higginsville Gold Operations
- Lithium Royalties

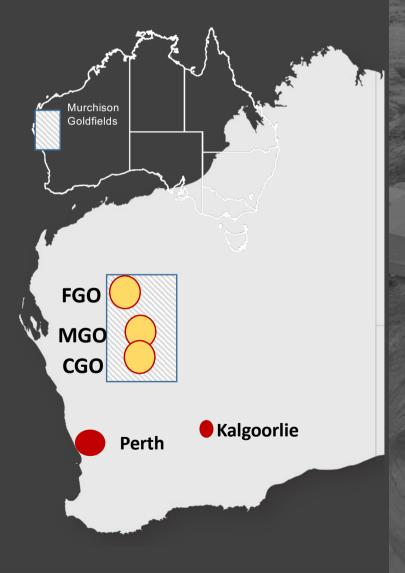
THE B.O.O.T 's

- Rover Project, NT- Proposed Spin-off
 - Lithium Exploration Tenure
 - **Australian Contract Mining**

The Core Business



CENTRAL MURCHISON AGGREGATION: WE OWN THE MAJORITY OF TENURE AND RESOURCES IN THE MURCHISON.



Over 10 Million ounces of Historic Production

4 major historic underground producers

9.35 Million ounces of Total Resource*.

2.65 Million ounces of Mining Reserves

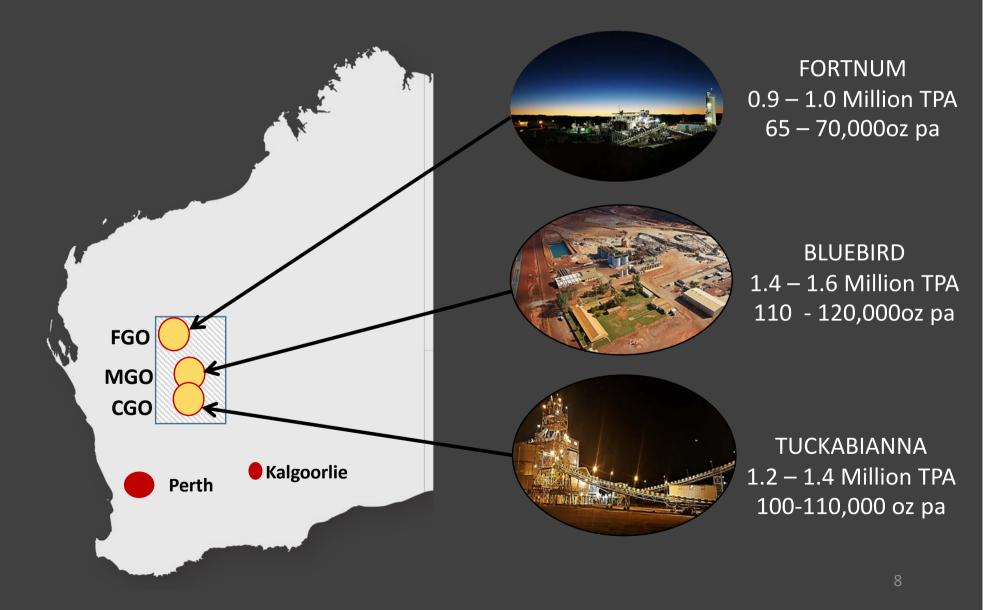
~ 350 Mining Titles covering ~124,000 hectares

^k Refer to attached detailed Resource & Reserve statements.

3 PROCESSING HUBS



3.5 – 4.0 MILLION TONNES OF PLANT CAPACITY



MURCHISON GOLD OPERATIONS



PASSING THE TIPPING POINT !!

Since consolidation of the land position the company has developed 6 underground mines, 12 open pits and fully refurbished and commissioned 3 processing plants.

Capital investment over the last 3 years in the Murchison Assets (including acquisitions) has been:

2017 FY	-	A\$112 million
2018 FY	-	A\$124 million
2019 FY	-	A\$156 million

A \$392m invested in the Murchison in past 3 years.

The last of the Big Bell spend is this year – sets up for a 10+ year mine. Starts with 4 -years of capitally developed ore. Big Bell as a single mine does 100,000oz year - 1/3rd of total output.

UNDERGROUND MINES TO DOMINATE

"Old mines don't die, they just get deeper !"

Mine	Past Prod'n	Resource	Reserve's	Depth
Big Bell	2.71 M Oz	2.1 M Oz	1.10 M Oz	540m
Great Fingall	1.37 M Oz	0.41 M Oz	0.23 M Oz	850m
Golden Crown	0.29 M Oz	0.19 M Oz	0.04M Oz	500m
Paddy's Flat	0.83 M Oz	0.72 M Oz	0.21 M Oz	420m
South Emu -Triton	0.25 M Oz	0.21 M Oz	0.04 M Oz	163m
Starlight	0.54 M Oz	0.31 M Oz	0.11 M Oz	344m
Sub-Total	6.00 M Oz	3.95 M Oz	1.73 M Oz	452m Averge

Average depth of Westgold Group – Murchison mines is 450m vertical depth.

Average depth of peer group mines is 900 - 1,000 m vertical depth.

The average mine advances 50 vertical metres per annum.

WESTGO

WESTGOLD UNIQUE AS OWNER OPERATOR



• We own major underground mining fleet.

WESTGOLD RESOURCES LIMITED

- We own our own raise drilling and underground diamond drill fleets.
- We own substantial open pit mining fleet.
- We operate our own crane, elevated work platform and low loader fleets.
- We have a vast base of technical and hands-on mining skills.
- Our objectives are to lower our unit costs to the lowest possible.
- We insure ourselves against rising mining costs and equipment shortages in boom times.

If you have the technical capability and the financial capacity to do it yourself, why would you pay a contractor a margin to do it for you.



Westgold Group Gold Production & Cost Guidance – FY 2020					
Period	Q1	Q2	Q3	Q4	FY2020
Gold Prod'n	63 -68,000 oz	67- 72,000 oz	71-79,000 oz	74-81,000 oz	275- 300,000oz
C1 Cost (A\$/oz)	1,230 – 1,280/oz	1,230 – 1,280/oz	1,190 – 1,240/oz	1100 - 1150/oz	A\$1175-1230/oz
AISC (A\$/oz)	1,420 - 1,470/oz	1,410 - 1,460/oz	1,370 – 1,420/oz	1290 - 1345/oz	A\$1370-1420/oz

RESOURCE & RESERVE STATEMENTS



WESTGOLD RESOURCES LIMITED

Gold Operations

Consolidate Mineral Resource Statement - Rounded for Reporting

30/6/19				
Project	Tonnes ('000s)	Grade	Ounces Au ('000s)	
Measured				
CMGP (MGO + CGO)	3,328	3.11	333	
FGO	753	2.76	67	
Sub-Total	4,081	3.04	399	
Indicated				
CMGP (MGO + CGO)	60,854	2.26	4,416	
FGO	15,436	1.89	938	
Sub-Total	76,290	2.18	5,355	
))				
Inferred				
CMGP (MGO + CGO)	44,641	2.08	2,978	
FGO	5,829	2.07	389	
Sub-Total	50,470	2.07	3,367	
Total				
CMGP (MGO + CGO)	108,823	2.21	7,727	
FGO	22,018	1.97	1,394	
Grand Total	130,841	2.17	9,121	

WESTGOLD RESOURCES LIMITED Gold Operations Consolidated Ore Reserve Statement - Rounded for Reporting 30/6/19					
Project	Tonnes ('000s)	Grade	Ounces Au ('000s)		
Proven					
CMGP (MGO + CGO)	1,814	2.43	142		
FGO	891	2.55	73		
Sub-Total	2,705	2.47	215		
Probable					
CMGP (MGO + CGO)	23,379	2.73	2,054		
FGO	5,473	1.99	350		
Sub-Total	28,852	2.59	2,404		
)					
Total					
CMGP (MGO + CGO)	25,193	2.71	2,196		
FGO	6,364	2.07	423		
Grand Total	31,558	2.58	2,620		

For full details please refer to the announcement "Annual Update – Mineral Resource & Ore Reserve as at 30 June 2019" released by Westgold Resources Limited (ASX:WGX) on 4th October 2019.

WHAT HAPPENS NEXT?



Every shareholder at the record date (CoB 28/11/2019) will get a 1:4 in-specie distribution of Castile shares

~ 100 million shares

Castile will lodge a prospectus with ASIC to list on the ASX and raise approx. \$20m in gross funds on December 2, 2019

Every shareholder will receive an equal entitlement right to apply for 1 new share in Castile at \$0.20/share. (expected to be fully underwritten)

~ 100 million shares

The Rights Entitlement Issue will close on January 10, 2020.



Castile is expected to list on the ASX by end of January 2020.

Castile will list with:

- ~200 million shares on issue.
- A market cap of approx. \$40m.
- Approx \$18.5m in working capital.
- An EV of approx. \$21.5m.
- A very exciting group of exploration and develop polymetallic assets.
- A new and dedicated management team.
- The support of Westgold through its transition as an independent Company.

THE CASTILE ASSETS ARE SUBSTANTIAL !



THE ENTIRE ROVER FIELD :

- An undercover repetition of the prolific Tennant Creek Goldfield.
- The Rover 1 Discovery (IOCG + Bi & Co) Development Ready.
- The Explorer 108 Discovery (Pb- Zn- Ag) and the nearby Curiosity Prospect.
- The Explorer 142 Discovery (Cu-Au)
- Numerous untested coincident Gravity-Magnetic Anomalies
- Warumpi Prospects (Cu-Pb-Zn) Grass Roots Exploration

