

FY 2018 – A Busy Year



Refurbished and commissioned 2 Process Plants. – Fortnum & Tuckabianna



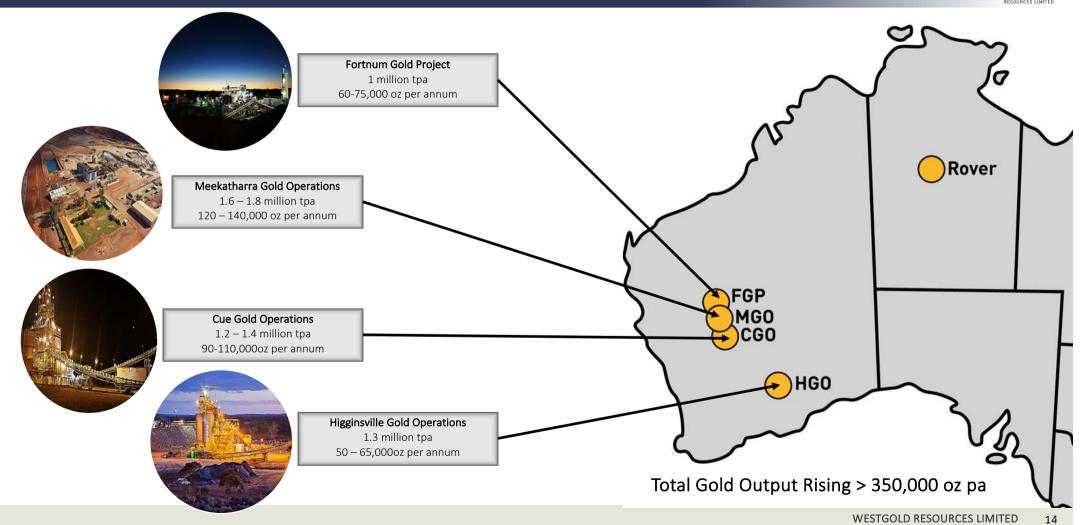
Tuckabianna Process Hub (Cue Gold Operations)



Fortnum Process Hub (Fortnum Gold Project)

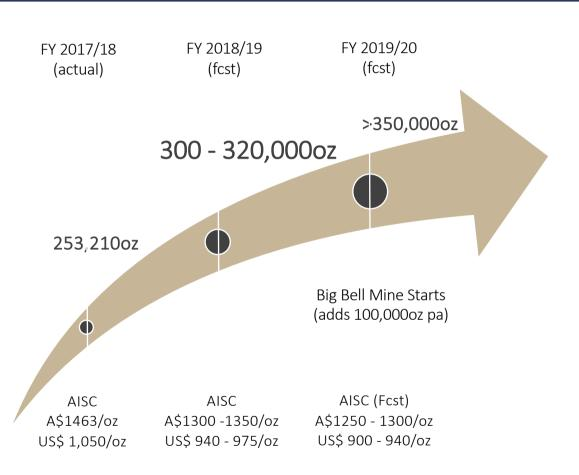
FY 2018 – 4 Processing hubs up and firing





PRODUCTION, FORECAST & GROWTH







FY 2018 – 6 Underground Mines Operating




WESTGOLD














FY 2018 – Operated 6 Open Pit Mines















SALE OF SOUTH KALGOORLIE OPERATIONS (SKO) (A process of upgrading our gold portfolio)



- SKO was a very mature project, a 30 year old plant.
- Short mine life from the high-cost HBJ underground mine.
- Half of plant capacity filled with Toll Processing Ores (small margin but profitable).
- Sold for \$80m made up of \$20m in Cash & \$60m. (gain on disposal of \$61.76 million).
- Retained Lithium Royalties and Lithium exploration and mining rights on Location 53 and 59 areas.



Acquisition - Australian Contract Mining (ACM)



- Acquired during the year in an unplanned and reactive move to protect Westgold from adverse reaction to ACM's fiscal failure.
- ACM own major underground mining, raise drilling and underground diamond drill fleets and operates all Westgold underground mines.

WESTGOLD INVESTED \$51M IN ACQUIRING ACM, RE-INVESTED A FURTHER \$25.5M IN NECESSARY CAPITAL TO RE-INVIGORATE THE BUSINESS AND PUSHED THROUGH ACM'S \$21M LOSS THROUGH ITS OPERATING ACCOUNTS DURING THE YEAR.

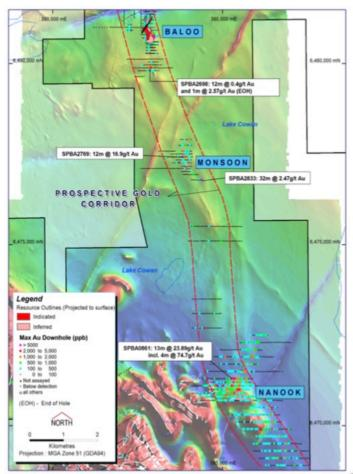
- Our objectives are to lower our unit costs to the lowest possible.
- We insure ourselves against rising mining costs and equipment shortages in boom times.
- Profitable turnaround noted last quarter

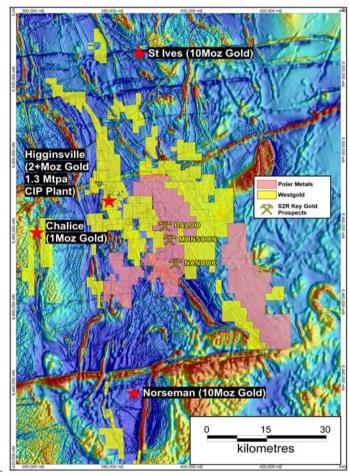


FY 2018 – Polar Bear Projects from S2Resources



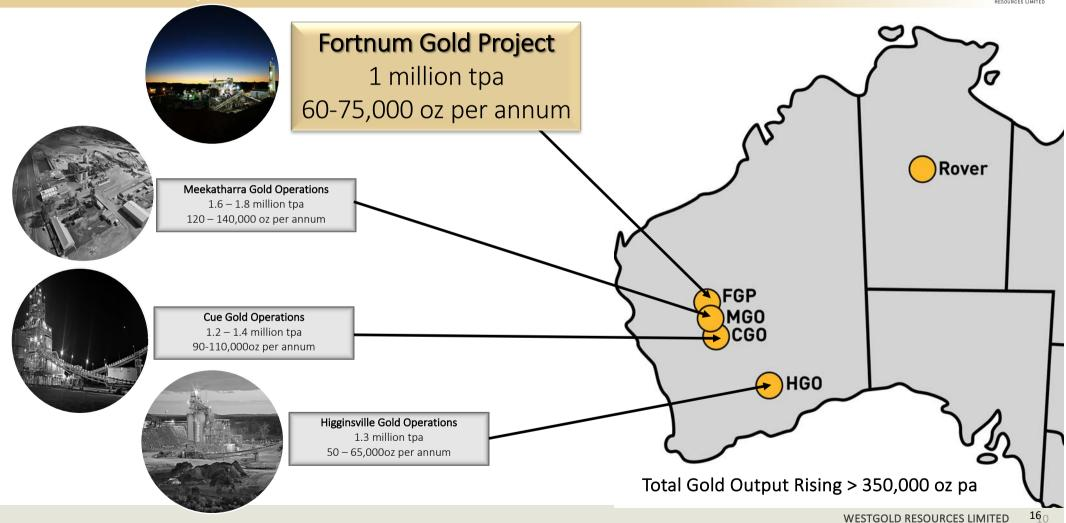
- Great addition to the HGO Project
- Ore sources close to Plant.
- Baloo deposit Total Resource
 2.2mt @ 1.8g/t and 123,000oz
- Native title agreement resolved
- Mining Lease granted
- Awaiting permitting (expected Mar Qtr 2019)
- Good exploration upside






FORTNUM GOLD PROJECT (FGP) 60 - 75,000ozpa STEADY STATE





FORTNUM GOLD PROJECT (FGP) – STARLIGHT UNDERGROUND MINE





MEEKATHARRA & CUE GOLD OPERATIONS (MGO & CGO)





Fortnum Gold Project 1 million tpa

60-75,000 oz per annum



1.6 - 1.8 million tpa 120 – 140,000 oz per annum

Cue Gold Operations

1.2 - 1.4 million tpa 90-110,000oz per annum

Higginsville Gold Operations 1.3 million tpa

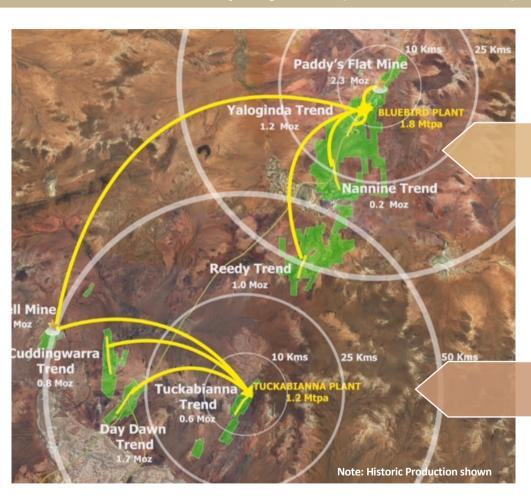
50 – 65,000oz per annum

Rover FGP MGO HGO Total Gold Output Rising > 350,000 oz pa



THE MURCHISON REGION CMGP now two projects (MGO & CGO)





Meekatharra Gold Operations (MGO)

Multiple feed sources (underground and open pit mines) to a centralised ore processing hubs.

Cue Gold Operations (CGO)

MEEKATHARRA GOLD OPERATIONS (MGO) Paddy's Flat – the main underground mine





A mine producing at 600,000 tpa at 4+ g/t on remnants and BIF ores.

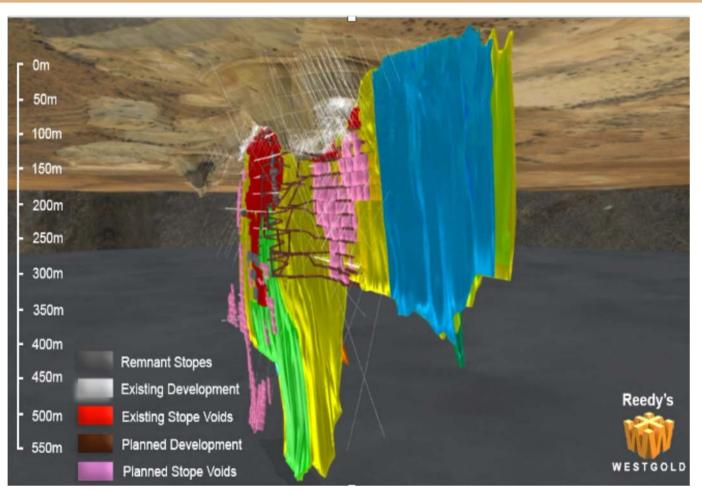
Gets under the main old workings (Fenian's) by end 2019.

Fenians Mine produced 684,000oz at 16.5 g/t to depth of 420m VD.

New drilling shows extensions of bonanza lodes.

MEEKATHARRA GOLD OPERATIONS (MGO) South Emu & Triton — supplementary underground mines





Another high grade feed source for MGO.

Mine started and will produce first ore in December quarter.

Supplemented by u/ground mining at Jack Ryan mine currently being mined just to the north.

Reedy's still has Boomerang U/G mine and Rand U/G mines to come.

CGO – THE BIG BELL MINE





A sub-level cave mine being re-established.

Expected steady state production of >1.0mtpa and 100,000oz pa.

Dewatering and rehabilitation significantly progressed.

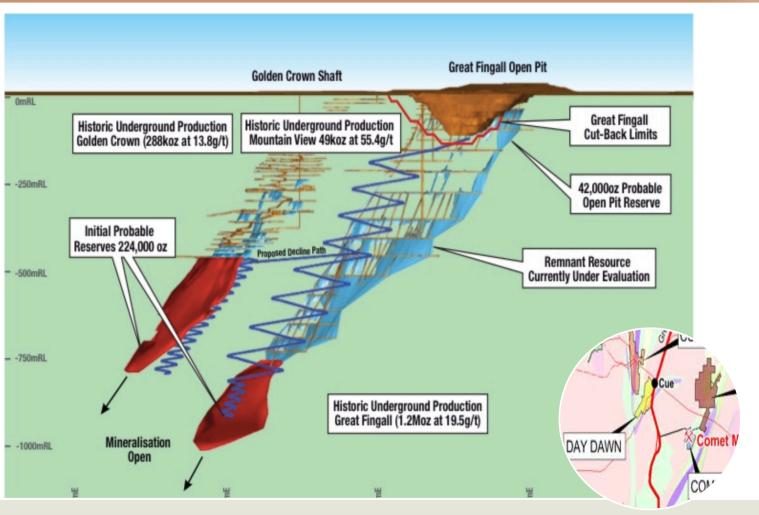
New development to commence by year end.

12-month stoping build to 1mtpa output

RESOURCE CATEGORY	MILLION TONNES	GRADE	MILLION OZ
Indicated	8.71	3.87	1.084
Inferred	4.99	3.20	0.513
Probable	10.01	2.97	0.964

CGO – GREAT FINGALL & GOLDEN CROWN MINES In-wall ramp started to access open pit & underground.





Prolific high grade producers

Open Pit Mining started

Underground development and

2 levels to validate remnants planned.

Then hold until Big Bell hits full production.

Can go to MGO or CGO plant.

Likely output 20,000tpm at very high grades.

OTHER ASSETS (NON-CORE, MAY BE DIVESTED or SPUN-OFF)



Rover Project (NT)

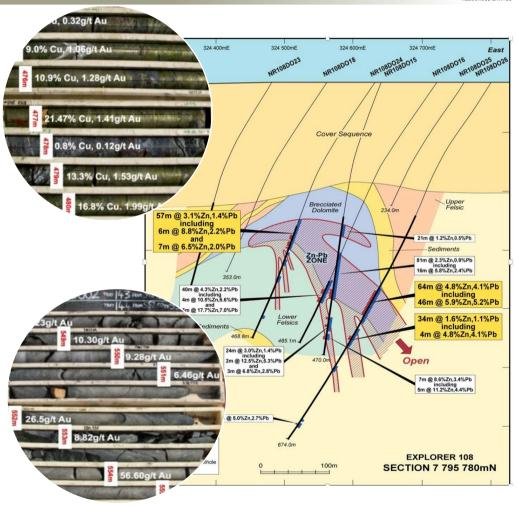
- High-grade Virgin IOCG deposit at Rover 1.
- Virgin Pb-Zn-Ag discovery at Explorer 108.
- Curiosity virgin discovery (11.7m @ 3.73%Pb, 4.86%Zn, 1.02g/t Au, 33g/t Ag) – (refer ASX:MLX 22/12/14).
- Dominant land Position in virgin field with numerous undrilled targets.

Warumpi Project (NT)

- Grass Roots Exploration in West Arunta.
- Surface Gossan with up to 9.9% Cu, 4.7% Zn, 120g/t Ag rock chips – (refer ASX:MLX 22/12/14).

Lithium Royalties & Exploration Rights (WA)

- Mount Marion JV \$2/t mined and 1.5% of gross sales.
- Buldania \$2/t mined and 1.5% of gross sales.



TOTAL GOLD INVENTORY BY JORC CATEGORY & PROJECT



HGO	29746	2.01	1924	ndo	3343	1.52	307
	20716	2.04	1924	HGO	5945	1.92	367
FGP	21819	1.86	1305	FGP	5890	2.06	390
MGO	60305	1.81	3500	MGO	5667	2.52	459
CGO	55714	2.53	4539	CGO	21807	2.57	1800
	K. Tonnes	Grade	Ounces ('000's)		K. Tonnes	Grade	Ounces ('000's
	Total Mineral Resource			Total Ore Reserves			
Sub-Total	66251	2.05	4539				
HGO	10637	1.99	682				
FGP	5859	1.87	353				
MGO	30249	1.81	1778				
CGO	19506	2.46	1546	Note: 0	Ore Reserves are a subset of resources		
_	K. Tonnes	Grade	Ounces ('000's)				
Sub-Total	33320	Inferred	0437	Sub-rotal	3/090	2.37	200/
Sub-Total	95926	2.09	6437	Sub-Total	37696	2.37	2867
HGO	15991	1.99	1022	HGO	5916	1.91	363
FGP	15891	1.86	949	FGP	5822	2.07	387
MGO	28491	1.70	1560	MGO	4555	2.56	375
CGO	K. Tonnes 35553	Grade	Ounces ('000's) 2905	CGO	K. Tonnes 21403	Grade 2.53	Ounces ('000's
	Indicated			<u> </u>	Probable		
Sub-Total	5407	2.72	474	Sub-Total	1613	2.87	149
HGO	3118	2.20	220	HGO	29	3.63	3
FGP	68	1.56	3	FGP	68	1.56	3
MGO	1565	3.22	162	MGO	1112	2.35	84
CGO	565	4.18	88	CGO	405	4.46	58
Project	K. Tonnes	Grade	Ounces ('000's)	Project	K. Tonnes	Grade	Ounces ('000's
	Measured				Proved		
Mineral Re	source Estima	ate (as at Jur	ne 30, 2018)	Min	ing Reserves (a	at June 30,	2018)



For full details please refer to the announcement "Annual Update – Mineral Resource & Ore Reserve as at 30 June 2018" released by Westgold Resources Limited (ASX:WGX) on 2nd October 2018.

DISCLAIMER



JORC COMPLIANCE STATEMENT

Competent Persons Statements

The information in this report that relates to Exploration Results and Mineral Resources and Ore Reserves is based on information compiled Mr Jake Russell B.Sc. (Hons) MAIG, Mr Paul Hucker B. Eng (Hons) MAIMM, and Anthony Buckingham B.Eng (Mining Engineering) MAUSIMM. All have sufficient experience which is relevant to the styles of mineralisation and types of deposit under consideration and to the activities which they are undertaking to qualify as a Competent Person as defined in the 2012 Editions of the "Australasian Code for Reporting of Exploration Results, Mineral Resources and Ore Reserves (JORC 2012)". All consent to the inclusion in this report of the matters based on his information in the form and context in which it appears. All are full time senior employees of the Company and are eligible to, and may participate in short-term and long-term incentive plans of the Company as disclosed in its annual reports and disclosure documents.



Exploration and Production Target Statements

The information in this report that relates to exploration targets refers to targets that are conceptual in nature, where there has been insufficient exploration to define a Mineral Resource and it is uncertain if further exploration will result in the determination of a Mineral Resource. Production targets and mine designs are presented with the best of the knowledge and situation at this point in time and may change in the future.

General Disclaimer

This presentation has been prepared by Westgold Resources Limited ("Westgold" or the "Company"). It should not be considered as an offer or invitation or inducement to subscribe for or the purchase of any securities in the Company. This presentation contains forecasts and forward looking statements. Such forecasts, projections and information are not a guarantee of future performance, involve unknown risks and uncertainties. Actual results and developments may differ materially from those expressed or implied. Westgold has not audited or investigated the accuracy or completeness of the information, statements and opinions contained in this presentation. Accordingly, to the maximum extent permitted by applicable laws, Westgold makes no representation and can give no assurance, guarantee or warranty, express or implied, as to, and take no responsibility and assume no liability for, the authenticity, validity, accuracy, suitability or completeness of, or any errors in or omission, from any information, statement or opinion contained in this presentation.

This overview of Westgold does not purport to be all inclusive or to contain all information which its recipients may require in order to make an informed assessment of the Company's prospects.

You should conduct your own investigation and perform your own analysis in order to satisfy yourself as to the accuracy and completeness of the information, statements and opinions contained in this presentation before making any investment decision.

360



Level 9, 197 St Georges Tce Perth WA 6000

08 9462 3400

www.westgold.com.au