









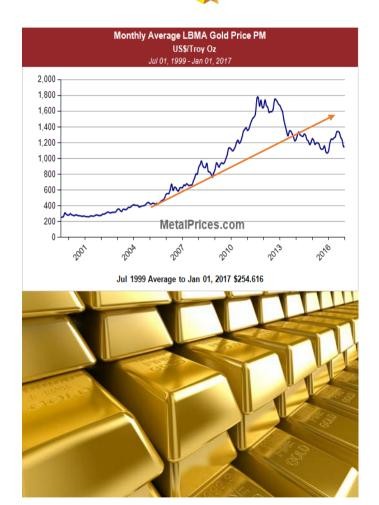






### About Westgold

- Australian publicly listed pre-play gold miner the demerged gold division of Metals X Limited
- A West Australian gold producer (current run-rate 300,000 oz pa) with expanding operations.
- Large Gold Inventory :
  - Total Mineral Resource Estimate (as at 30 June 2016) 15.4 million Oz (222.9 million tonnes at 2.15 g/t Au)
  - Total Ore Reserve (as at 30 June 2016)
    2.89 million ounces (38.1 million tonnes at 2.36 g/t Au)
- Fiscally strong Net Cash & working capital of ~A\$100 m and no debt.
- Asset-rich with 4 gold processing plants (5.5m tpa) expansive tenure.
- Current Gold Production run-rate ~ 300,000 oz per annum and increasing to 450,000 oz per annum by end of CY 2019.
- Strong cash flow Average Cash Opcosts A\$1,100- A\$1,150/oz – AISC A\$1,200-A\$1,250/oz





# **Corporate Profile**



### Corporate structure (ASX:WGX)

Issued Shares	304.7 million, 11 million empl. opts	
Share Price	A\$ 1.95	
Market Cap	A\$ 485 million	At Jan 25 , 2017
Avg. Liquidity	0.5m/day or 3.65%/month	
Net Cash & Working Capital	A\$99 million	
Corporate Debt	Nil	
Enterprise Value	A\$ 400 million	At Jan , 2017
Hedging	~120,000oz @ A\$1645/oz	
Min. Resources (JORC 2012)	15.4 million ounces	At Jun 30, 2016
Ore Reserves (JORC 2012)	2.9 million ounces	

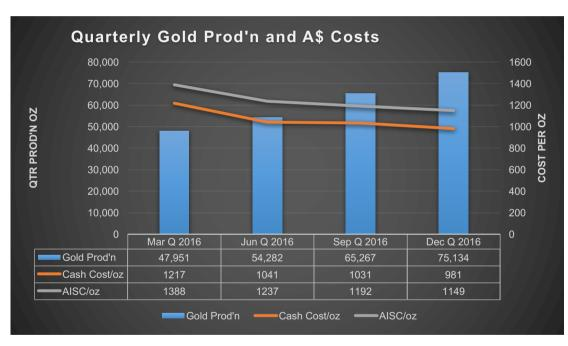


Board		
Non-executive Chairman	Peter J. Newton	
Managing Director	Peter G. Cook	
Director of Operations	Steve Norregaard	
Non-Executive Director	Warren S. Hallam	
Non-executive Director	Fiona J. Van Maanen	
Company Secretary	David Okeby	
Executive		
COO - Murchison Region	Grant Brock	
COO - Kalgoorlie Region	00 - Kalgoorlie Region Paul Hucker	
Chief Financial Officer	Scott Balloch	
Investor Relations - Manager	Roderick Corps	
Major Shareholders		
Blackrock	12.97%	
APAC Resources Ltd (HK1104)	12.88%	
Jinchuan Group Limited	7.26%	
Board & Management 6.2%		

## Gold Production Profile – Westgold Group

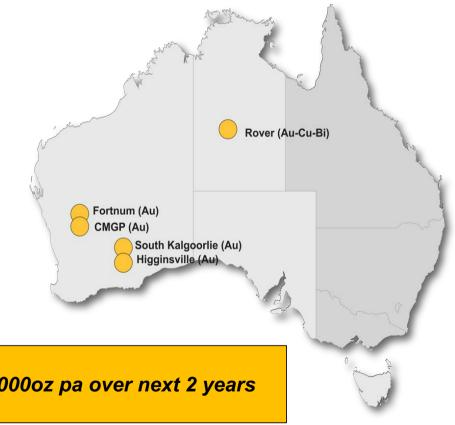
Gold Production Dec 2016 Qtr - 75,134 oz (300,000 oz pa run-rate)

Gold Production Forecast Calendar 2017 - 350,000 oz



### **5 Key Gold Projects**

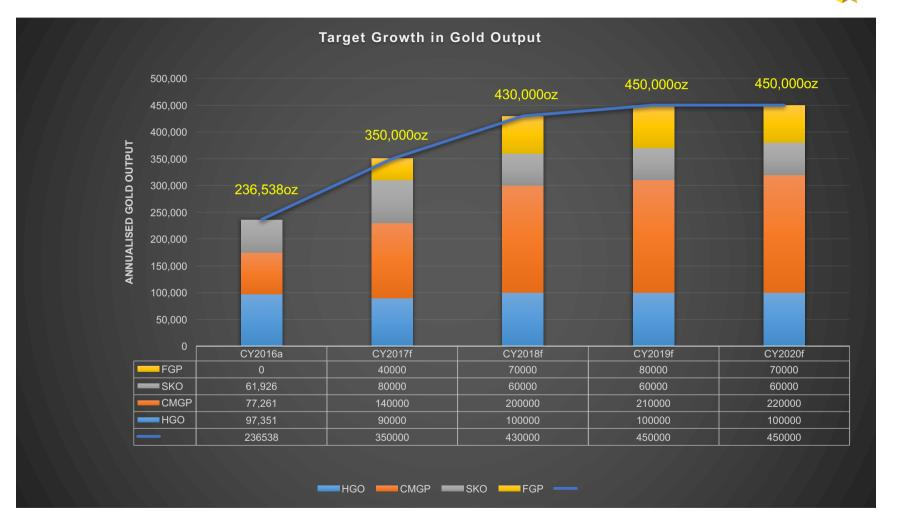
4 Producing, 1 at Pre-feasibility Stage



250,000 oz pa in last 12 months and building to over 450,000oz pa over next 2 years

### **RAMPING TO 450,000 ozpa Production Rate**



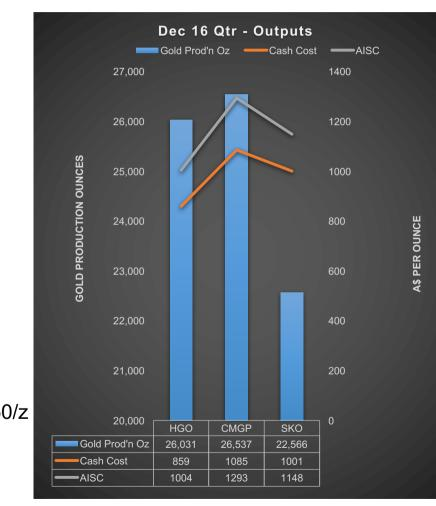


Underground mines don't die, they just get deeper!!

# Inaugural Quarterly Results – QE Dec 31, 2016

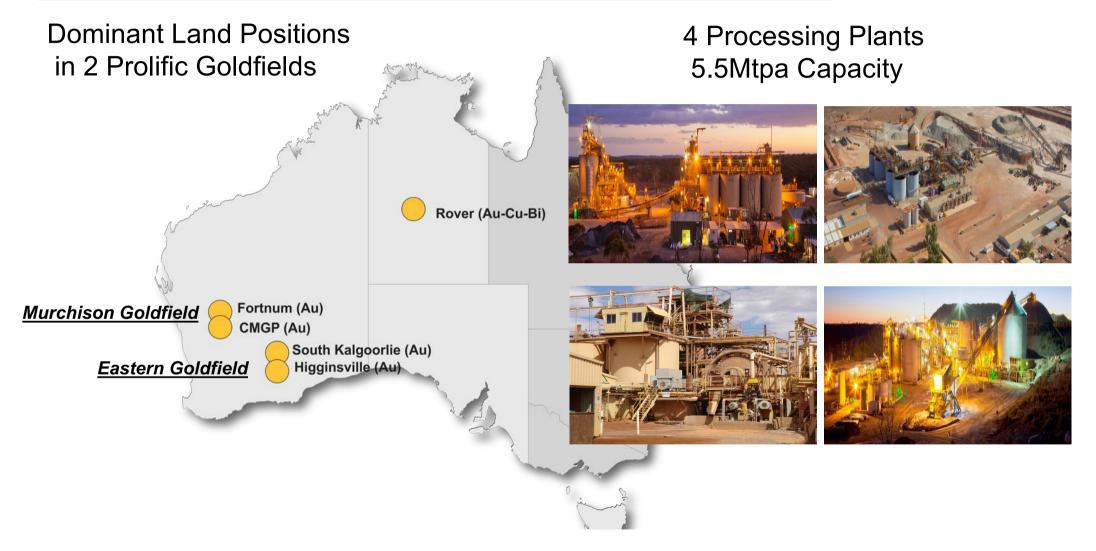


Gold Production	75,134 ounces
Gold Sales	79,655 ounces
Cash Costs	A\$ 981 per ounce
AISC	A\$ 1,149 per ounce
Group EBITDA	A\$ 30.8 million
Cash & Net W/c	A\$ 99.1
Corporate Debt	Nil
	Gold Pre-pay 11,250 oz @ A\$1550
Hedges	113,660 oz at A\$ 1643/oz (Ffwd 6250/month )









### Murchison Gold Projects (100% WGX)



#### Central Murchison Gold Project (CMGP)

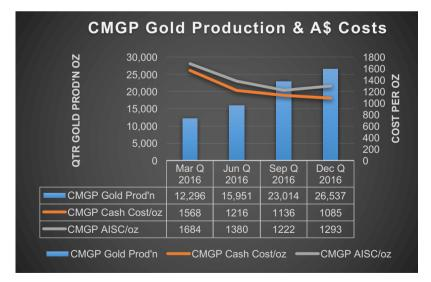
Resource - 108.7 Mt @ 2.2g/t = 7.74 million ounces

Reserves - 22.8 Mt @ 2.6 g/t = 1.93 million ounces

Producing at 100,000oz PA run-rate – ramping to 250,000+oz pa

Multiple feed sources feeding a 2 million tpa CIL plant

Steady State AISC – A\$1200/ounce, 10yr + mine life.



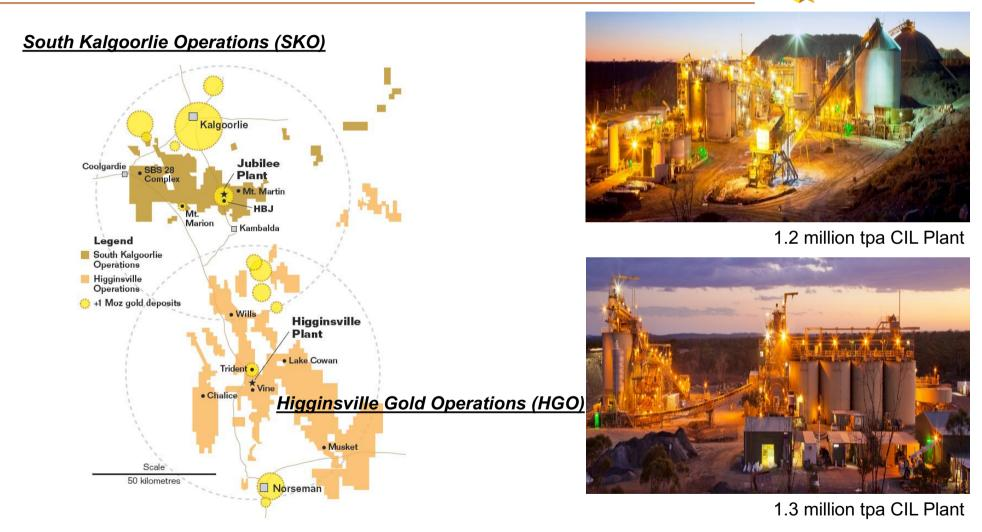
### Fortnum Gold Project (FGP)

Resource - 29.7 Mt @ 1.8g/t = 1.75 million ounces Reserves - 5.4 Mt @ 2.0 g/t = 0.34 million ounces Commissions Feb 2017 – 70,000 oz p a Multiple feed sources feeding a 1 million tpa CIL plant Steady State AISC – A\$1250/ounce, 5yr + mine life.



### Eastern Goldfields Projects





### **Higginsville Gold Operations**

### Higginsville Gold Operations (HGO)

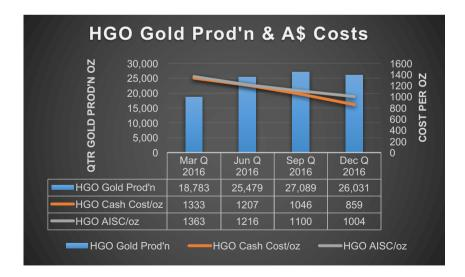
Resource - 33.6 Mt @ 2.0g/t = 2.2 million ounces

Reserves - 7.57 Mt @ 1.78 g/t = 0.43 million ounce


Producing at 100,000 ozpa run-rate

Multiple feed sources feeding a 1.3 million tpa CIL plant

Steady State AISC – A\$1250/ounce, 5 yr + mine life.

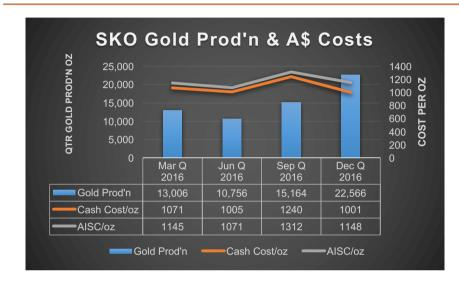






### South Kalgoorlie Operations (SKO)





### South Kalgoorlie Operations (SKO)

Resource - 50.9 Mt @ 2.3 g/t = 3.7 million ounces Reserves - 3.5 Mt @ 3.7 g/t = 0.34 million ounces Increasing to 60-70,000 ozpa run-rate. Multiple feed sources feeding a 1.2 million tpa CIL plant. Steady State AISC – A1250/ounce, 3 yr + mine life.



# **Rover Project - Prefeasibility Stage**

#### Virgin IOCG Discovery

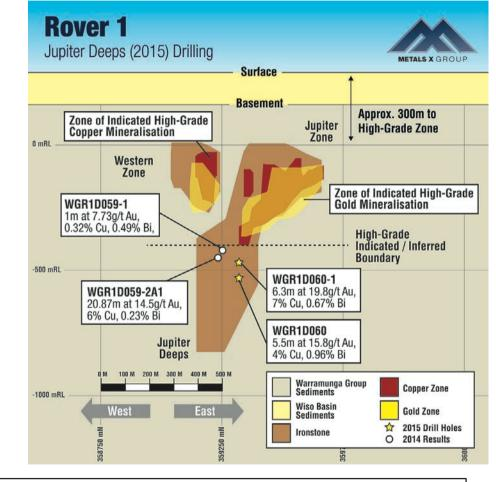
#### Blind from surface

Bonanza Grades in broader poly-metallic halo.

#### Prolific Production area

#### Good Infrastructure

- roads
- railway line
- proximity to port
- gas pipeline
- easy access to water
- close to regional town

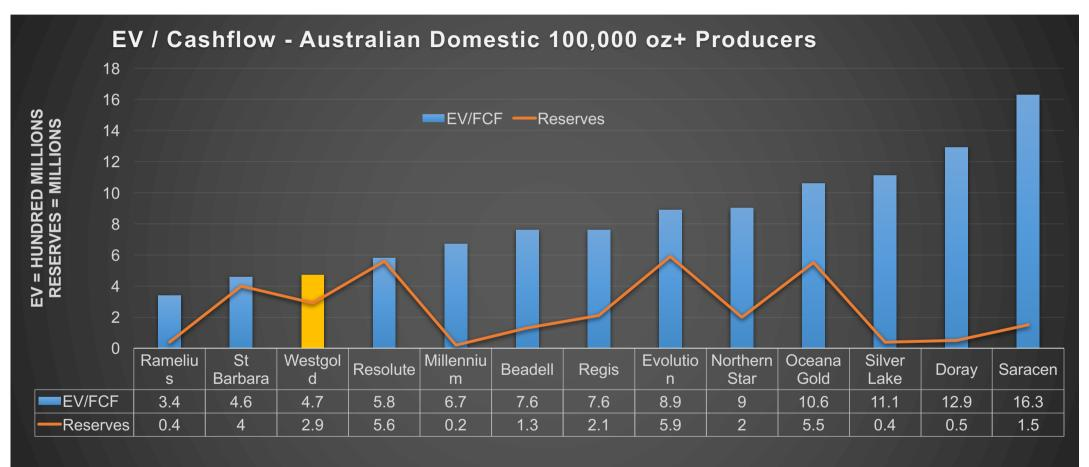


6.8 million tonnes @ 1.73 g/t Au, 2.07 g/t Ag, 1.21% Cu, 0.14% Bi, 0.05% Co)





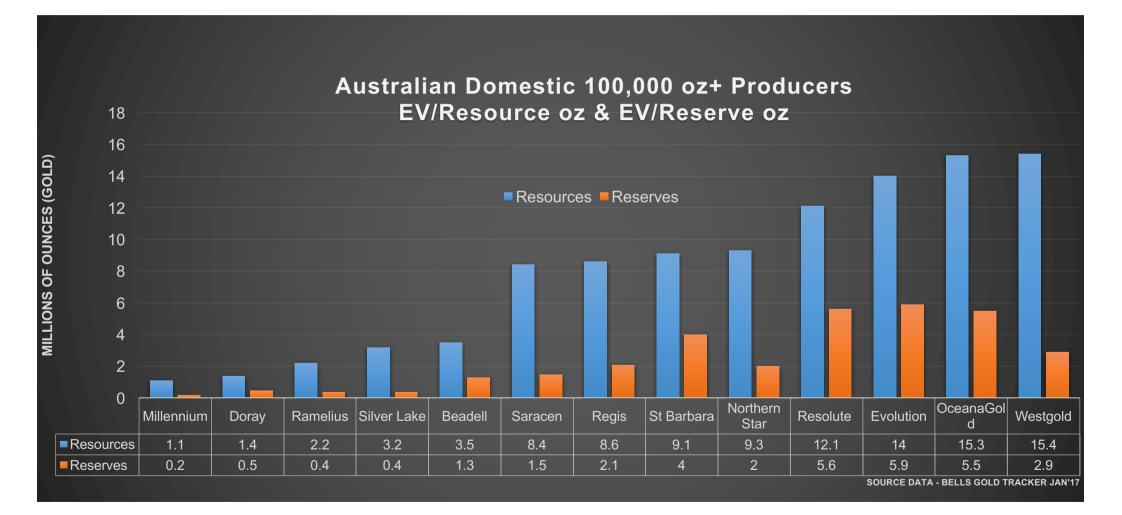




SOURCE DATA - BELL POTTER GOLD TRACKER JAN' 17

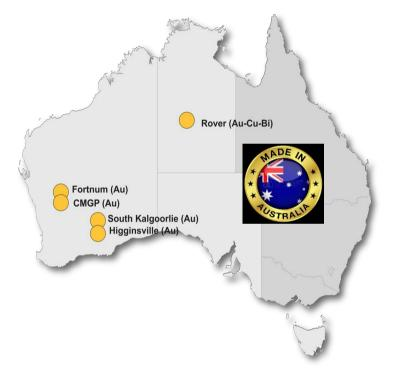
### Why invest in Westgold? - Compelling Peer Metrics





# *The Newly Minted – Top 10 Australian Gold Producer*





#### **General Disclaimer**

This presentation has been prepared by Westgold Resources Limited ("Westgold" or the "Company"). It should not be considered as an offer or invitation or inducement to subscribe for or the purchase of any securities in the Company. This presentation may contain forecasts and forward looking statements. Such forecasts, projections and information are not a guarantee of future performance, and involve unknown risks and uncertainties. Actual results and developments may differ materially from those expressed or implied. Westgold has not audited or investigated the accuracy or completeness of the information, statements and opinions contained in this presentation. Accordingly, to the maximum extent permitted by applicable laws, Westgold makes no representation and can give no assurance, guarantee or warranty, express or implied, as to, and takes no responsibility and assumes no liability for, the authenticity, validity, accuracy, suitability or completeness of, or any errors in or omission from any information, statement or opinion contained in this presentation. This overview of Westgold does not purport to be all-inclusive or to contain all information which its recipients may require in order to make an informed assessment of the Company's prospects. You should conduct your own investigation and perform your own analysis in order to satisfy yourself as to the accuracy and completeness of the information, statements and opinions contained in this presentation before making any investment decision.

#### **Forward Looking Statements**

This presentation may contain forward-looking statements which are identified by words such as 'may', 'could', 'believes', 'estimates', 'targets', 'expects', or 'intends' and other similar words that involve risks and uncertainties. These statements are based on an assessment ofpresent economic and operating conditions, and on a number of assumptions regarding future events and actions that, as at the date offthis announcement, are expected to take place. Such forward-looking statements are not guarantees of future performance and involveknown and unknown risks, uncertainties, assumptions and other important factors, many of which are beyond the control of Westgold, theDirectors and our management. Westgold cannot and does not give any assurance that the results, performance or achievements expressedor implied by the forward-looking statements contained in this announcement will actually occur and investors are cautioned not to placeundue reliance on these forward-looking statements.

#### **JORC Compliance Statements**

The information in this presentation that relates to Exploration Targets, Exploration Results and Mineral Resources is compiled by Westgold technical employees and contractors under the supervision of Mr. Jake Russell B.Sc. (Hons), who is a member of the Australian Institute of Geoscientists. Mr Russell is a full time employee to the company, and has sufficient experience which is relevant to the styles of mineralisation and types of deposit under consideration and to the activities which he is undertaking to qualify as a Competent Person as defined in the 2012 Edition of the Australiasian Code for Reporting of Exploration Results, Mineral Resources and Ore Reserves. Mr Russell consents to the inclusion in this presentation of the matters based on his information in the form and context in which it appears. Mr Russell is eligible to participate in short and long term incentive plans of the company.

The information in this presentation that relates to Ore Reserves has been compiled by Westgold technical employees and contractors under the supervision of Mr Michael Poepjes BEng (Mining Engineering), MSc (Min. Econ) M.AusIMM. Mr Poepjes is a contractor to the company. Mr Poepjes has sufficient experience which is relevant to the styles of mineralisation and types of deposit under consideration and to the activities which he is undertaking to qualify as a Competent Person as defined in the 2012 Edition of the "Australasian Code for Reporting of Exploration Results, Mineral Resources and Ore Reserves". Mr Poepjes consents to the inclusion in this presentation of the matters based on his information in the form and context in which it appears.