

DISCLAIMER



JORC COMPLIANCE STATEMENT

Competent Persons Statements

The information in this report that relates to Exploration Results and Mineral Resources and Ore Reserves is based on information compiled Mr Jake Russell B.Sc. (Hons) MAIG, Mr Paul Hucker B. Eng (Hons) MAIMM, and Anthony Buckingham B.Eng (Mining Engineering) MAusIMM. All have sufficient experience which is relevant to the styles of mineralisation and types of deposit under consideration and to the activities which they are undertaking to qualify as a Competent Person as defined in the 2012 Editions of the "Australasian Code for Reporting of Exploration Results, Mineral Resources and Ore Reserves (JORC 2012)". All consent to the inclusion in this report of the matters based on his information in the form and context in which it appears. All are full time senior employees of the Company and are eligible to, and may participate in short-term and long-term incentive plans of the Company as disclosed in its annual reports and disclosure documents.



Exploration and Production Target Statements

The information in this report that relates to exploration targets refers to targets that are conceptual in nature, where there has been insufficient exploration to define a Mineral Resource and it is uncertain if further exploration will result in the determination of a Mineral Resource. Production targets and mine designs are presented with the best of the knowledge and situation at this point in time and may change in the future.

General Disclaimer

This presentation has been prepared by Westgold Resources Limited ("Westgold" or the "Company"). It should not be considered as an offer or invitation or inducement to subscribe for or the purchase of any securities in the Company. This presentation contains forecasts and forward looking statements. Such forecasts, projections and information are not a guarantee of future performance, involve unknown risks and uncertainties. Actual results and developments may differ materially from those expressed or implied. Westgold has not audited or investigated the accuracy or completeness of the information, statements and opinions contained in this presentation. Accordingly, to the maximum extent permitted by applicable laws, Westgold makes no representation and can give no assurance, guarantee or warranty, express or implied, as to, and take no responsibility and assume no liability for, the authenticity, validity, accuracy, suitability or completeness of, or any errors in or omission, from any information, statement or opinion contained in this presentation.

This overview of Westgold does not purport to be all inclusive or to contain all information which its recipients may require in order to make an informed assessment of the Company's prospects.

You should conduct your own investigation and perform your own analysis in order to satisfy yourself as to the accuracy and completeness of the information, statements and opinions contained in this presentation before making any investment decision.

A GOLDEN OPPORTUNITY!



Westgold has over the previous 5 years built an enviable holding of Australian gold assets with 4 processing plants (mining hubs) in Western Australia's most prolific goldfields.

The Westgold group has a total gold resource estimate of circa 12 million ounces and mining reserves of circa 3 million ounces underwriting a long-life production at current economics.

Westgold is currently the 6th largest domestic gold producer in Australia, currently producing circa 275,000oz per annum of gold with output expansions currently building to take production toward 350,000oz per annum.

Westgold is emerging in the current year a from major growth and capital investment phases. Steady-state production of all operations is expected to be achieved in the 2020 financial year.

Westgold is debt free and has significant leverage to higher gold prices.



Corporate Directory



Corporate structure (ASX:WGX)			
Issued Shares	363.1 million		
Options	A\$ 1.30		
Share Price (13 Sep 2018)	A\$ 1.32		
Market Cap	~A\$ 480m (US\$ 350m)		
Net Cash & Working Capital	~ A\$50m		
Corporate Debt	Nil (gold pre-pay)		
Enterprise Value	~A\$430 m (US\$ 310 million)		

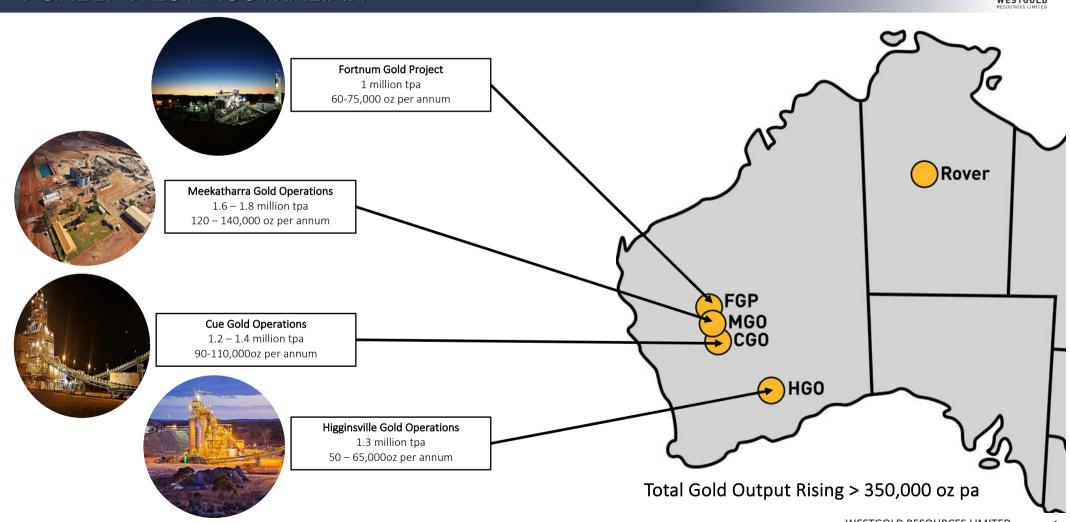
Major Shareholders			
GEAR (Singapore)	9.9 %		
Ruffer	8.2 %		
Blackrock	8.2 %		
APAC Resources Ltd (HK1104)	7.7 %		
Van Eck	5.6 %		

Board	
Non-executive Chairman	Peter J. Newton
Managing Director	Peter G. Cook
Director of Operations	Steve Norregaard
Non-Executive Director	Peter B. Schwann
Non-executive Director	Fiona J. Van Maanen
Non-executive Director	Suresh Shet
Company Secretary	David Okeby

Gold Hedging	3
~ 77,000 oz @ A\$1739/oz	Flat Forward
10,090 oz @ A\$1,606/oz	Gold Pre-pay

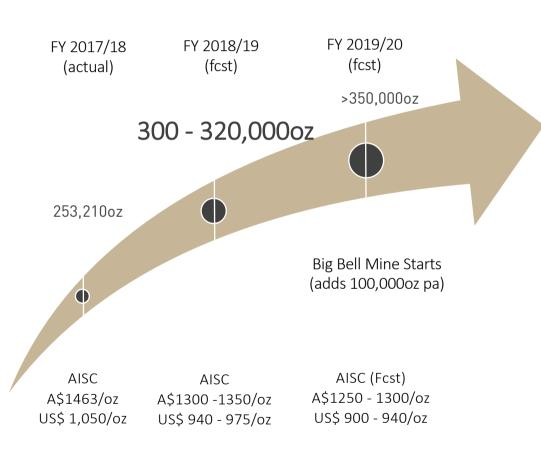
FOUR GOLD MINING CENTRES PURELY WEST AUSTRALIAN





PRODUCTION FORECAST & GROWTH

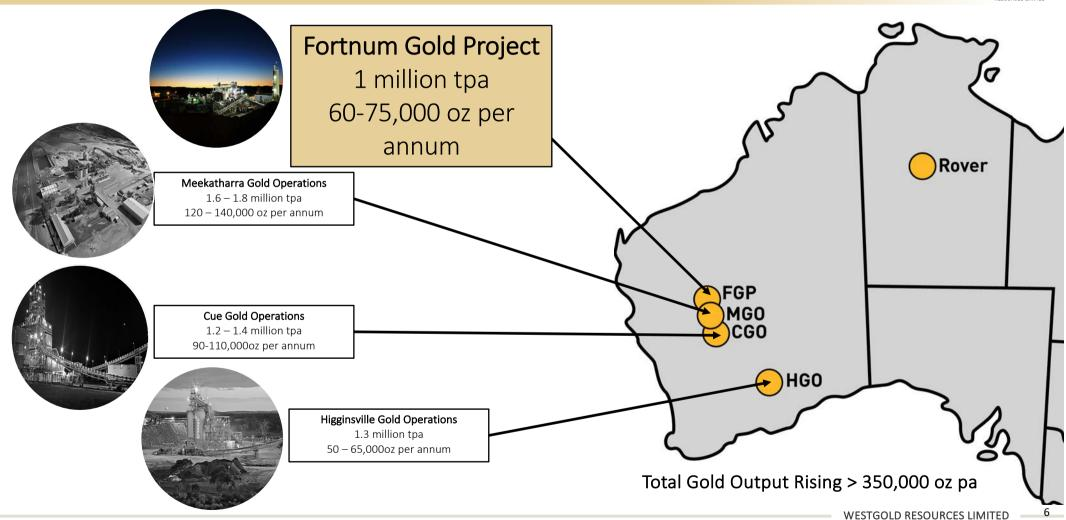






FORTNUM GOLD PROJECT (FGP) 60 - 75,000ozpa STEADY STATE





FORTNUM GOLD PROJECT (FGP) – 60 - 70,000oz PA STEADY STATE




- 1 Million tpa CIP Plant
- Plant refurbished at a cost of \$20 million, total preproduction costs of ~ \$30m.
- Re-start plan on LG stocks to be replaced by open pit ores then higher grade underground ore from the Starlight mine.
- First full year 41,820oz
 C1 \$A1,266/oz (US\$910), AISC \$1,387/oz (US\$1000)
- Starlight Underground mine now in production.
- Output increases to 70,000oz pa rate



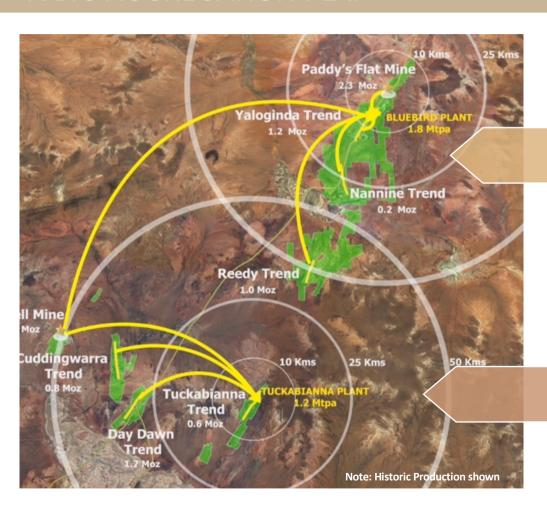
FORTNUM GOLD PROJECT (FGP) – STARLIGHT UNDERGROUND MINE





THE MURCHISON REGION A BIG AGGREGATION PLAY





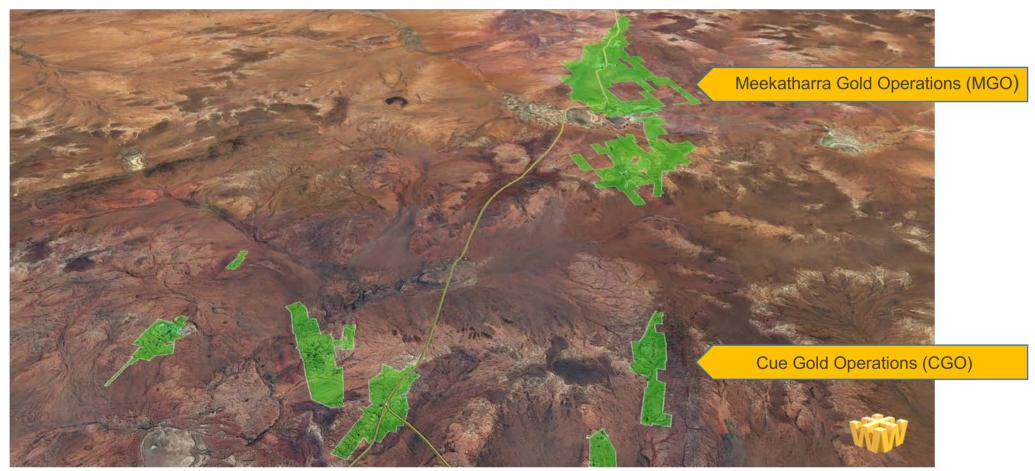
Meekatharra Gold Operations (MGO)

Multiple feed sources (underground and open pit mines) to a centralised ore processing hubs.

Cue Gold Operations (CGO)


THE MURCHISON REGION A BIG AGGREGATION PLAY





MEEKATHARRA GOLD OPERATIONS (MGO) -120 - 140,000oz PA STEADY STATE





Fortnum Gold Project 1 million tpa 60-75,000 oz per annum

Meekatharra Gold Operations

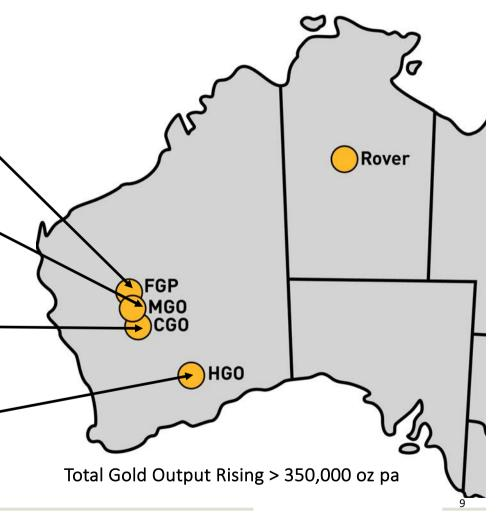
1.6 – 1.8 million tpa 120 – 140,000 oz per annum

Cue Gold Operations 1.2 - 1.4 million tpa

90-110,000oz per annum

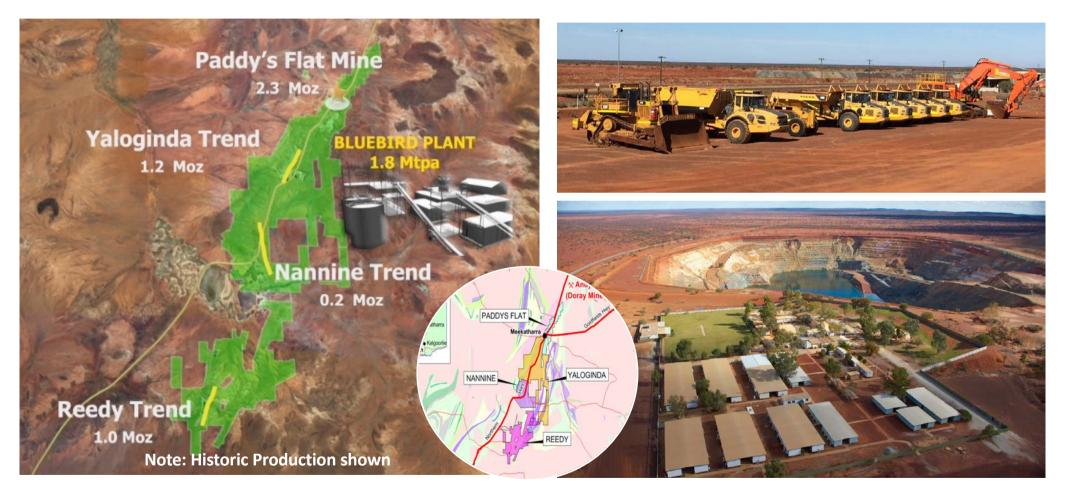


Higginsville Gold Operations 1.3 million tpa 50 - 65,000oz per annum



MEEKATHARRA GOLD OPERATIONS (MGO) 120 - 140,000oz PA STEADY STATE





MEEKATHARRA GOLD OPERATIONS (MGO)



A 10 YEAR DEVELOPMENT PLAN

A 1.6 - 1.8 million tonnes per annum CIP Plant

112,430 oz produced in 2017/2018FY

C1 A\$1260/oz (US\$910/oz), AISC A\$1,492/oz (US\$1,075)

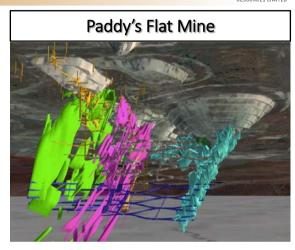
Five (5) underground mines progressively developed:

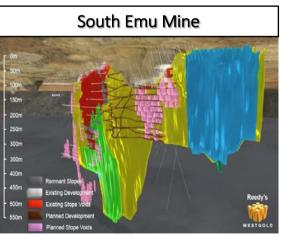
- Paddy's Flat (operational), Jack Ryan (operational), South Emu (just started)
- Boomerang (planned), Bluebird (planned)

Five Open Pit Groups to be progressively mined:

- Mickey Doolan (operational), Meekatharra North (planned), Nannine (planned)
- Yaloginda Group (planned), Nannine Group (planned), Cuddingwarra (planned)

Steadily building to and underground mining dominated operation.





MEEKATHARRA GOLD OPERATIONS (MGO) Paddy's Flat – the main underground mine





A mine producing at 600,000 tpa at 4+ g/t on remnants and BIF ores.

Gets under the main old workings (Fenian's) by end 2019.

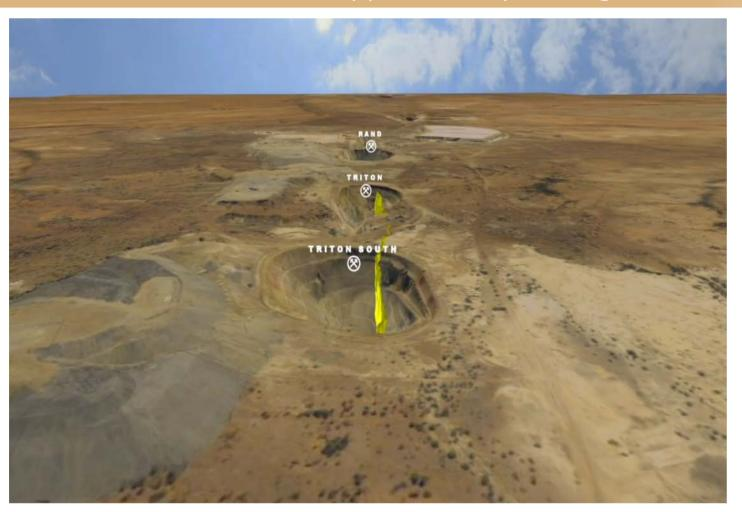
Fenians Mine produced 684,000oz at 16.5 g/t to depth of 420m VD.

New drilling shows extensions of bonanza lodes.

MEEKATHARRA GOLD OPERATIONS (MGO)

South Emu & Triton — supplementary underground mines





Another high grade feed source for MGO.

Mine started and will produce first ore in December quarter.

Supplemented by u/ground mining at Jack Ryan mine currently being mined just to the north.

Reedy's still has Boomerang U/G mine and Rand U/G mines to come.

CGO – CUE GOLD OPERATIONS 90 - 110,000oz PA STEADY STATE





Fortnum Gold Project

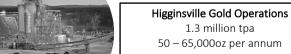
1 million tpa 60-75,000 oz per annum

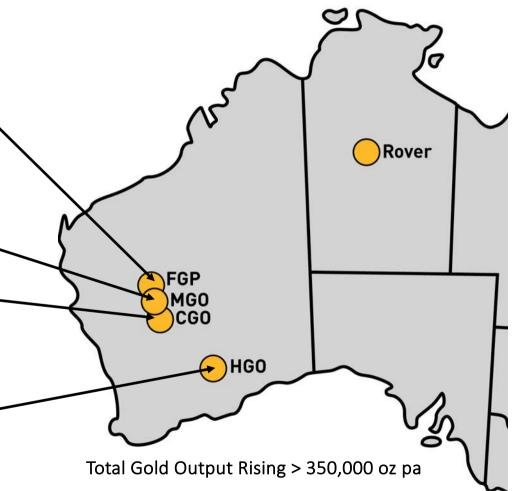


1.6 – 1.8 million tpa 120 – 140,000 oz per annum

Cue Gold Operations

1.2 – 1.4 million tpa 90-110,000oz per annum



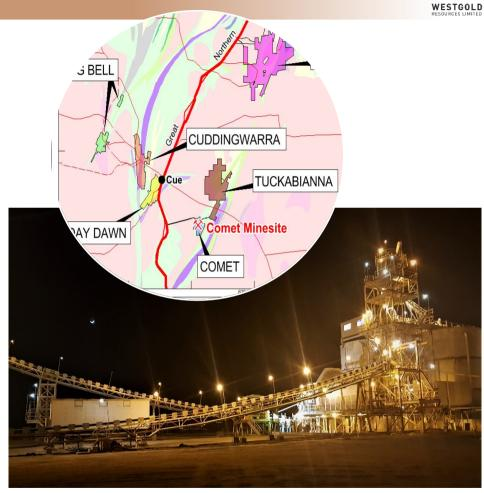


CGO – CUE GOLD OPERATIONS 90 - 110,000oz PA STEADY STATE

WESTON

- Re-commissioned in April 2018
- Commissioning quarter produced ~ 9,000oz's
- Current Blended Feedstock:
 Comet U/g 20-25,000t/month @ ~ 4g/t
 Day Dawn Open Pits
 Low Grade & Tailings
- Output ramping to75,000oz this year
- Then the Big Bell mine kicks in taking it over 100,000 oz per annum

It's all about Big Bell!



CGO – THE BIG BELL MINE





A sub-level cave mine being re-established.

Expected steady state production of >1.0mtpa and 100,000oz pa.

Dewatering and rehabilitation significantly progressed.

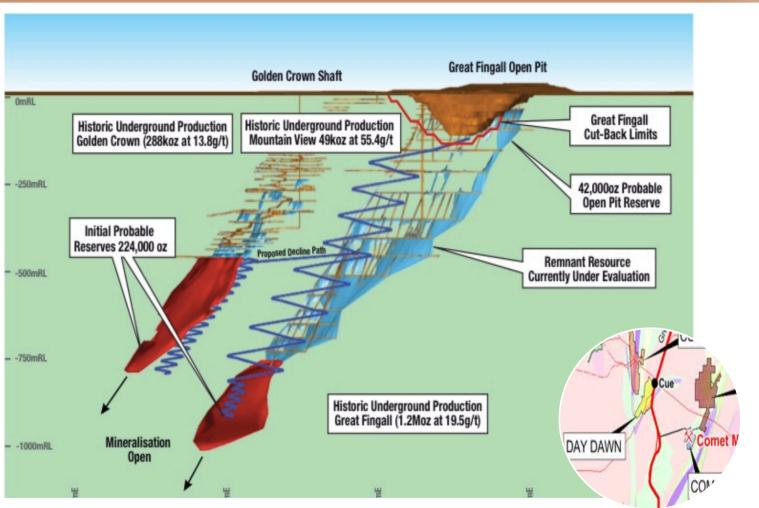
New development to commence by year end.

12-month stoping build to 1mtpa output

RESOURCE CATEGORY	MILLION TONNES	GRADE	MILLION OZ
Indicated	8.71	3.87	1.084
Inferred	4.99	3.20	0.513
Probable	10.01	2.97	0.964

CGO – GREAT FINGALL & GOLDEN CROWN MINES Cream on the top!!





Prolific high grade producers

Open Pit Mining started

Underground development and

2 levels to validate remnants planned.

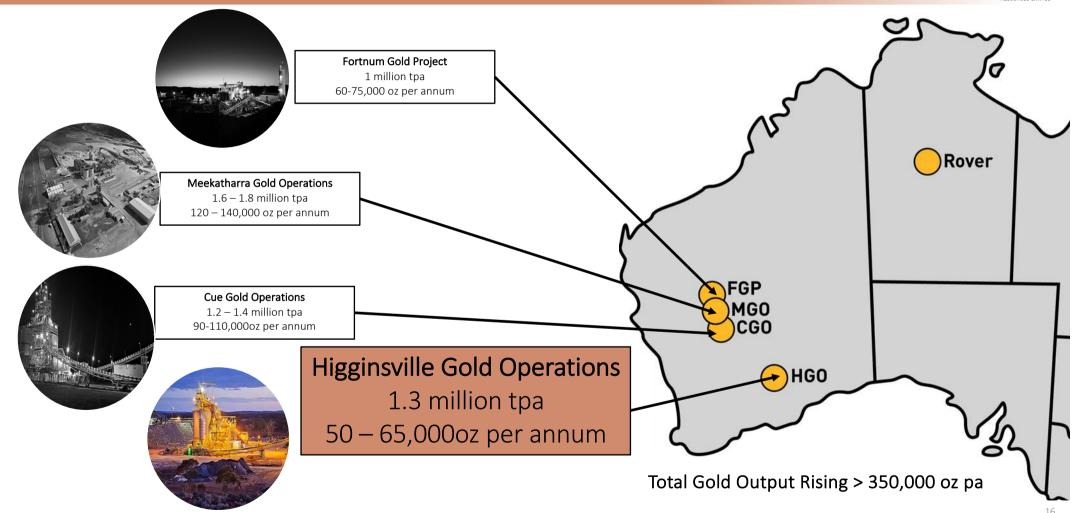
Then hold until Big Bell hits full production.

Can go to MGO or CGO plant.

Likely output 20,000tpm at very high grades.

HIGGINSVILLE GOLD OPERATIONS (HGO)





HIGGINSVILLE GOLD OPERATIONS (HGO) 50-65,000 OZ PA







Current status

- Bulk low-grade long-life open pits Mt Henry Group.
- Production of 55,958 oz in FY 2017/2018.
- Cash Cost of A\$1,398/oz (US\$ 1010/oz at AUD 0.72)
- AISC of \$1,565/oz. (US\$1,130/oz at AUD 0.72)

Additional Ore

- Polar Metals assets acquired during year.
- Baloo deposit undergoing approvals and ready to mine by end of 2018.
- Toll processing to take 40% of the plant capacity during next few years.

Project continuously under review.

OTHER ASSETS (NON-CORE BUT VALUABLE AND MAY BE DIVESTED)



Rover Project (NT)

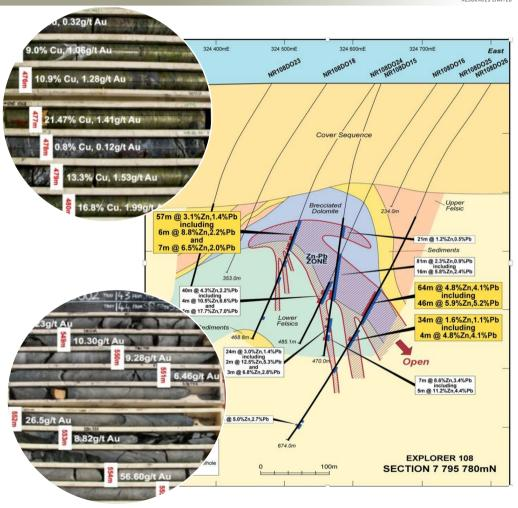
- High-grade Virgin IOCG deposit at Rover 1.
- Virgin Pb-Zn-Ag discovery at Explorer 108.
- Curiosity virgin discovery (11.7m @ 3.73%Pb, 4.86%Zn, 1.02g/t Au, 33g/t Ag) – (refer ASX:MLX 22/12/14).
- Dominant land Position in virgin field with numerous undrilled targets.

Warumpi Project (NT)

- Grass Roots Exploration in West Arunta.
- Surface Gossan with up to 9.9% Cu, 4.7% Zn, 120g/t Ag rock chips – (refer ASX:MLX 22/12/14).

Lithium Royalties & Exploration Rights (WA)

- Mount Marion JV \$2/t mined and 1.5% of gross sales.
- Buldania \$2/t mined and 1.5% of gross sales.



Australian Contract Mining (ACM)



- Acquired during the year in an unplanned and reactive move to protect Westgold from adverse reaction to ACM's fiscal failure.
- ACM own major underground mining, raise drilling and underground diamond drill fleets and operates all Westgold underground mines.

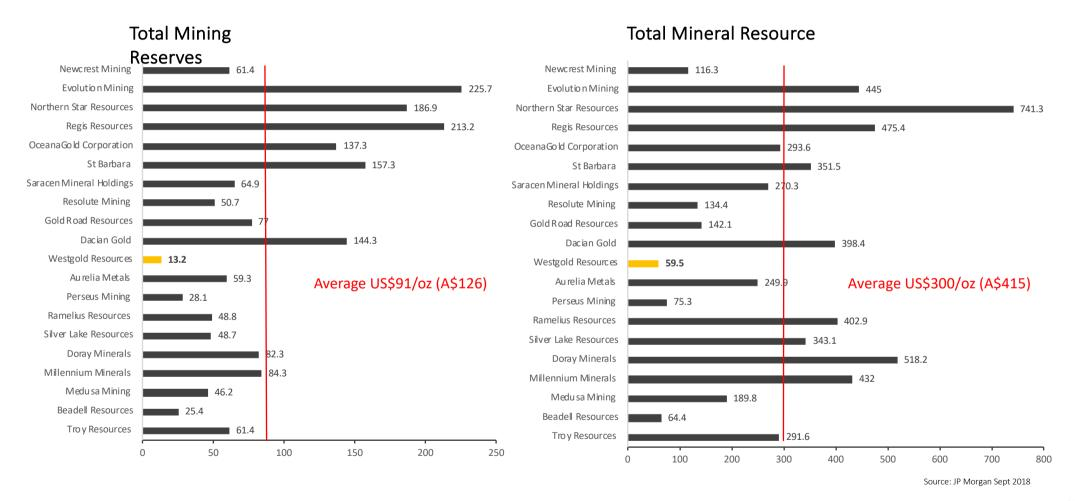
WESTGOLD INVESTED \$51M IN ACQUIRING ACM, RE-INVESTED A FURTHER \$25.5M IN NECESSARY CAPITAL TO RE-INVOGORATE THE BUSINESS AND PUSHED THROUGH ACM'S \$21M LOSS THROUGH ITS OPERATING ACCOUNTS DURING THE YEAR.

- Our objectives are to lower our unit costs to the lowest possible.
- We insure ourselves against rising mining costs and equipment shortages in boom times.



PEER COMPARATIVES ENTERPRISE VALUE METRICS





TOTAL GOLD INVENTORY BY JORC CATEGORY & PROJECT



Mineral Resource Estimate (as at June 30 2017)			Ore Reserve Estimate (as at June 30 2017)				
Measured	K. Tonnes	g/t	'000oz	Proved	K. Tonnes	g/t	'000oz
CMGP	613	2.02	40	CMGP	211	2.00	14
HGO	1,939	2.85	177	HGO	70	3.33	7
FGP	0	0.00	0	FGP	0	0.00	0
Sub-total	2,552	2.64	217	Sub-total	281	2.32	21
Indicated	K. Tonnes	g/t	'000oz	Probable	K. Tonnes	g/t	'000oz
CMGP	68,187	2.21	4,851	CMGP	27,475	2.61	2,309
HGO	20,283	1.90	1,240	HGO	9,004	1.90	479
FGP	17,138	1.68	924	FGP	5,674	1.76	321
Sub-total	105,608	2.07	7,015	Sub-total	42,153	2.29	3,109
Inferred	K. Tonnes	g/t	'000oz	Total	K. Tonnes	g/t	'000oz
CMGP	53,077	2.09	3,569	CMGP	27,686	2.09	2,323
HGO	10,805	1.93	669	HGO	9,074	1.93	486
FGP	7,192	2.05	473	FGP	5,674	2.05	321
Sub-total	71,074	2.06	4,711	Sub-total	42,434	2.29	3,130
Grand Total	179,234	2.07	11,943	Grand Total	42,434	2.29	3,130



For full details please refer to the announcement "Annual Update – Mineral Resource & Ore Reserve as at 30 June 2017" released by Westgold Resources Limited (ASX:WGX) on 6 September 2017.

DISCLAIMER



JORC COMPLIANCE STATEMENT

Competent Persons Statements

The information in this report that relates to Exploration Results and Mineral Resources and Ore Reserves is based on information compiled Mr Jake Russell B.Sc. (Hons) MAIG, Mr Paul Hucker B. Eng (Hons) MAIMM, and Anthony Buckingham B.Eng (Mining Engineering) MAusIMM. All have sufficient experience which is relevant to the styles of mineralisation and types of deposit under consideration and to the activities which they are undertaking to qualify as a Competent Person as defined in the 2012 Editions of the "Australasian Code for Reporting of Exploration Results, Mineral Resources and Ore Reserves (JORC 2012)". All consent to the inclusion in this report of the matters based on his information in the form and context in which it appears. All are full time senior employees of the Company and are eligible to, and may participate in short-term and long-term incentive plans of the Company as disclosed in its annual reports and disclosure documents.



Exploration and Production Target Statements

The information in this report that relates to exploration targets refers to targets that are conceptual in nature, where there has been insufficient exploration to define a Mineral Resource and it is uncertain if further exploration will result in the determination of a Mineral Resource. Production targets and mine designs are presented with the best of the knowledge and situation at this point in time and may change in the future.

General Disclaimer

This presentation has been prepared by Westgold Resources Limited ("Westgold" or the "Company"). It should not be considered as an offer or invitation or inducement to subscribe for or the purchase of any securities in the Company. This presentation contains forecasts and forward looking statements. Such forecasts, projections and information are not a guarantee of future performance, involve unknown risks and uncertainties. Actual results and developments may differ materially from those expressed or implied. Westgold has not audited or investigated the accuracy or completeness of the information, statements and opinions contained in this presentation. Accordingly, to the maximum extent permitted by applicable laws, Westgold makes no representation and can give no assurance, guarantee or warranty, express or implied, as to, and take no responsibility and assume no liability for, the authenticity, validity, accuracy, suitability or completeness of, or any errors in or omission, from any information, statement or opinion contained in this presentation.

This overview of Westgold does not purport to be all inclusive or to contain all information which its recipients may require in order to make an informed assessment of the Company's prospects.

You should conduct your own investigation and perform your own analysis in order to satisfy yourself as to the accuracy and completeness of the information, statements and opinions contained in this presentation before making any investment decision.

Thanks for listening!



Level 9, 197 St Georges Tce Perth WA 6000

08 9462 3400

www.westgold.com.au