



Westgold is a relatively new name in the international gold market.



Westgold was the gold division of Metals X Limited, a larger Australian diversified miner. It was de-merged to become an independently listed pure-play gold miner in December 2016 and trades on the Australian Securities Exchange.

Westgold is currently the 6th largest domestic gold producer in Australia, currently producing ~300,000oz per annum of gold and has production expanding to well over 400,000oz per annum and is emerging from major capital investment phases.

Westgold has a strong balance sheet, is debt free and has massive leverage to higher gold prices.



Corporate Summary



27th Global Metals & Mining Conference

Corporate Snapshot



Corporate structure (ASX:WGX)			
Issued Shares	356.8 million		
Listed Options (30 June 2019 @ A\$2.00)	64.1 million		
Unlisted Options (various empl.)	15.0 million		
Market Cap (\$1.60/sh)	~ A\$570 m (US\$ 445 million)		
Corporate Debt	Nil (small gold prepay 16,250oz)		
Enterprise Value	~ A\$500 m (US\$ 390 million)		
Major Shareholders			
Gold & Energy Resource Investments	10.1%		
Blackrock	9.9 %		
APAC Resources Ltd (HK1104)	7.8%		
Ruffer LLP	7.5%		
Van Eck GDXJ	5.2%		
Gold Hedging			
123,750,oz @ A\$1678/oz	Flat Forwards		
	Gold Pre-pay		

Board

Ch	Peter J. Newton
MD	Peter G. Cook
DOp's	Steve Norregaard
NED	Peter B. Schwann
NED	Fiona J. Van Maanen
NED	Suresh Shet
Co.Sec	David Okeby

Experienced !

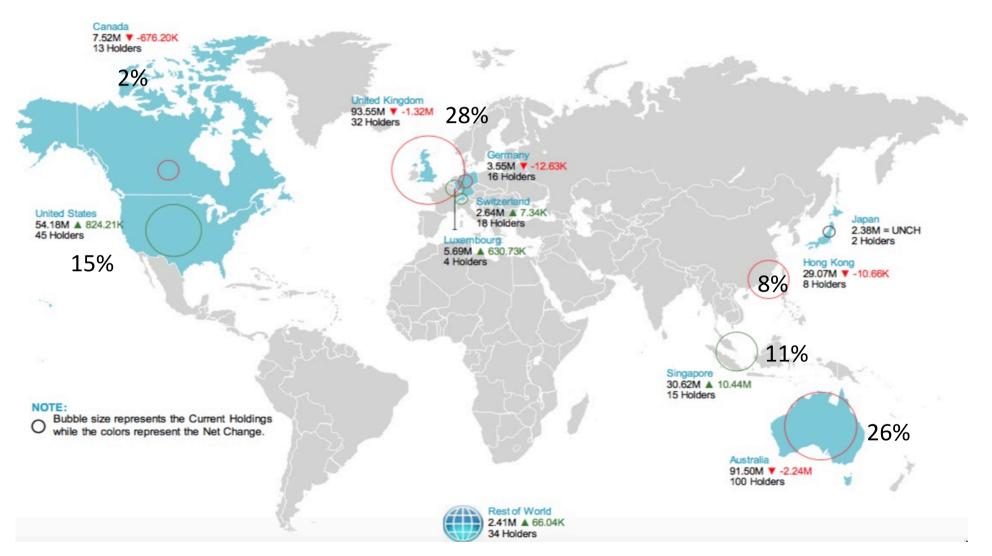
Respected !

Successful !

Track Record !



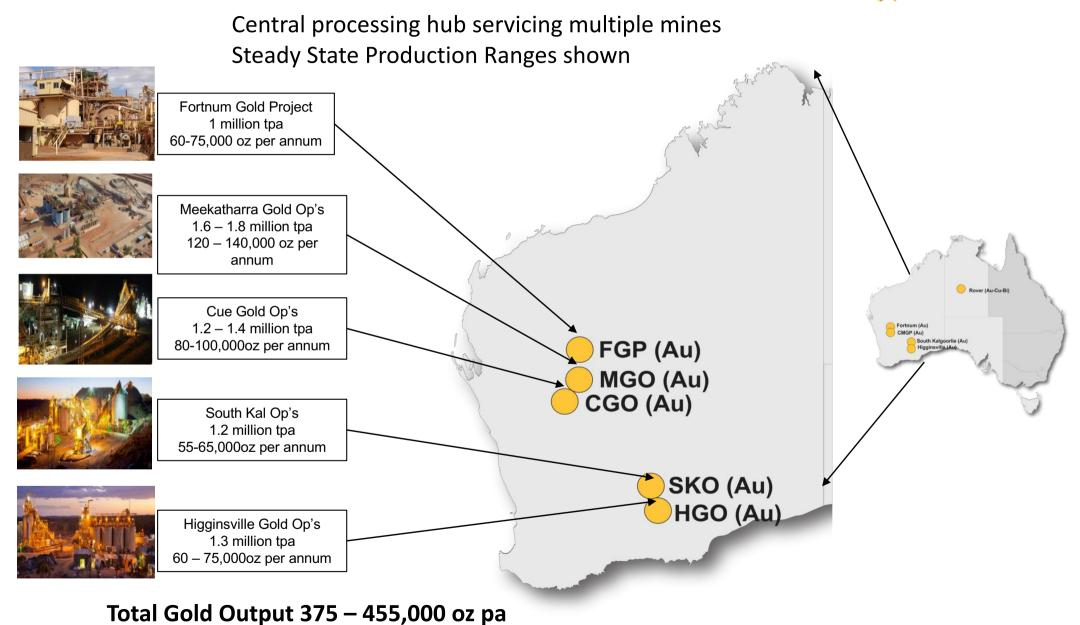
TOP HOLDERS BY COUNTRY



BMO Capital Markets - 27th Global Metals & Mining Conference 2018



Five Gold Operations – Purely West Australian



Group Gold Production 2017





Gold Production of 258,830 oz;			
Cash Cost of US\$873	oz, AISC of US\$1020/oz		

Asset Rich, Fiscally Secure & Low Carrying Values

Balance Sheet 30 June 2017



CURRENT ASSETS			Cash on Hand
Cash and cash equivalents	10	67,137,367	& Debtors
Trade and other receivables	11	8,798,147	
Inventories	12	47,956,628	\$24m NRV Gold \$16m
Prepayments	13	796,293	Gold & GIC
Other financial assets	14	1,337,819	\$8m Stores & Spares
Total current assets		126,026,254	
			5 Process Plants
NON-CURRENT ASSETS			\$750 million
Available-for-sale financial assets	15	373,151	replacement cost
Property, plant and equipment	16	103,667,146	Teplacement cost
Mine properties and development costs	17	125,323,262	
Exploration and evaluation expenditure	18	162,604,807	6 underground mines
Total non-current assets		391,968,366	6 open pit mines
TOTAL ASSETS		517,994,620	16 million oz of Gold Resource
			3.4 million oz Reserves
CURRENT LIABILITIES			
Trade and other payables	19	73,485,323	2 months creditors
Provisions	20	4,765,939	
Interest bearing loans and borrowings	22	5,259,259	
Unearned income	24	5,812,500	Equipment Leases
Total current liabilities		89,323,021	Equipment Leases
NON-CURRENT LIABILITIES			Gold Pre-pay
Provisions	21	91,808,450	
Interest bearing loans and borrowings	23	5,194,528	
Unearned income	25	-	Environ. Rehab
Deferred tax liabilities	8	32,033,007	
Total non-current liabilities		129,035,985	
TOTAL LIABILITIES		218,359,006	
NET ASSETS		299,635,614	8



WESTGOLD RESOURCES LIMITED Gold Division Mineral Resource Statement - Rounded for Reporting 30/6/17					
Project	k Tonnes	Grade	k Ounces Au		
MEASURED					
CMGP	613	2.02	40		
FGP	-	-	-		
HGO	1,939	2.85	177		
SKO	1,173	3.43	130		
Sub-Total	3,725	2.90	347		
INDICATED					
CMGP	68,187	2.21	4,853		
FGP	17,138	1.68	924		
HGO	20,283	1.90	1,240		
SKO	30,428	2.13	2,086		
Sub-Total	136,036	2.08	9,101		
INFERRED					
CMGP	53,077	2.09	3,569		
FGP	7,192	2.05	473		
HGO	10,805	1.93	669		
SKO	26,409	2.12	1,803		
Sub-Total	97,483	2.08	6,512		
TOTAL					
CMGP	121,877	2.16	8,460		
FGP	24,330	1.79	1,398		
HGO	33,026	1.97	2,087		
SKO	58,011	2.15	4,016		
Grand Total - GOLD	237,244	2.09	15,959		

WESTGOLD RESOURCES LIMITED Gold Division Mineral Reserve Statement - Rounded for Reporting 30/6/17					
Project	k Tonnes	Grade	k Ounces Au		
PROVEN					
CMGP	211	2.00	14		
FGP	-	-	-		
HGO	70	3.33	7		
SKO	270	1.59	14		
Sub-Total	550	1.97	35		
PROBABLE					
CMGP	27,475	2.61	2,309		
FGP	5,674	1.76	321		
HGO	9,004	1.66	479		
SKO	3,373	2.19	238		
Sub-Total	45,526	2.29	3,346		
TOTAL					
CMGP	27,686	2.61	2,322		
FGP	5,674	1.76	321		
HGO	9,074	1.67	487		
SKO	3,643	2.15	252		
	-	-	-		
Grand Total - GOLD	46,076	2.28	3,381		

For full details please refer to the announcement "Annual Update – Mineral Resource & Ore Reserve as at 30 June 2017" released by Westgold Resources Limited (ASX:WGX) on 6 September 2017.





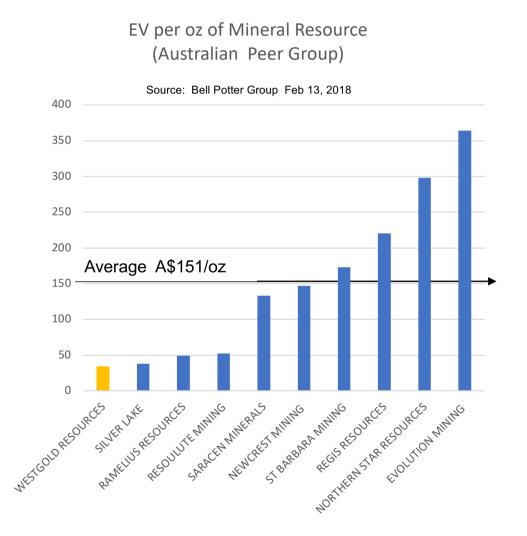
Target Growth in Gold Output

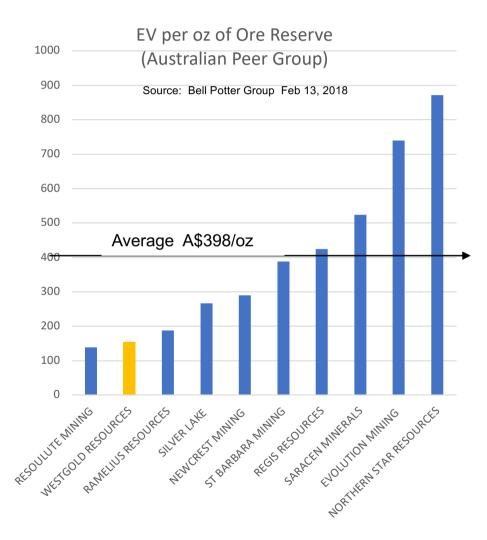
Future AISC (forecast) US\$950/oz – US\$990/oz (A\$1,220/oz – A\$1,270/oz)




Enterprise Value / EBITDA Ratio 2018/19f Source Macquarie Equities Feb 2018 16 14 12 10 8 Average 5.76X 6 4 3.6x 2 jold SSR MINING MINIERALS ALACER GOLD SARACEWMINIERALS ALACER GOLD 0 PRIMERO MINING NAMING INTERNMERCE CENTERRAGOLD DETOUR COLD RADOGOLD RESOURCES DETOUR EDORADO COLD RESOURCES TANDERESOURCES SEMARO ALANOS COLD RANNING LAKE COLD REPORTS ARD LAKE COLD REPORTS AND A REGURDES 8260LD





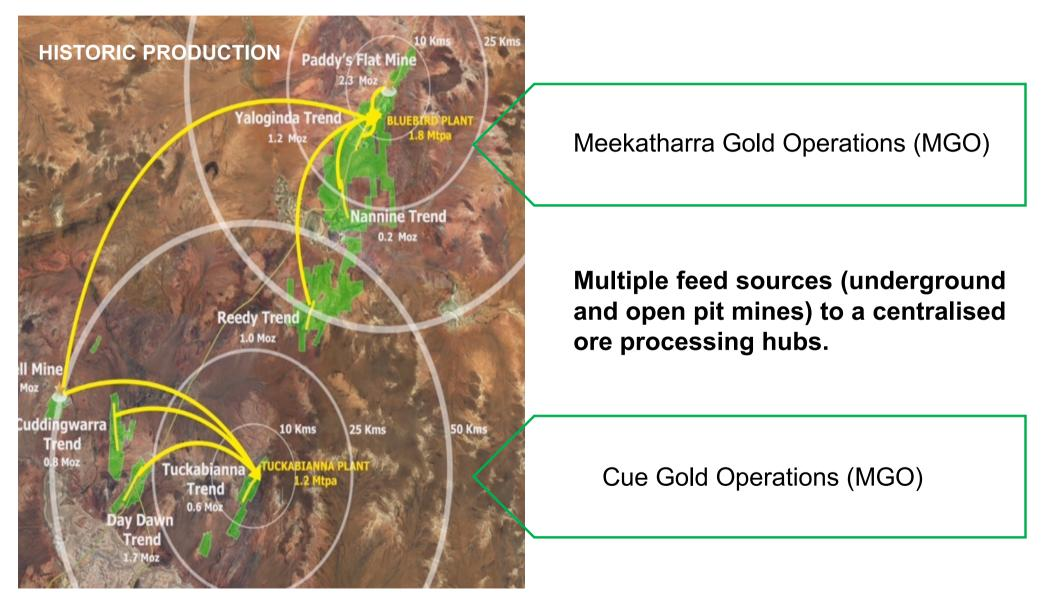




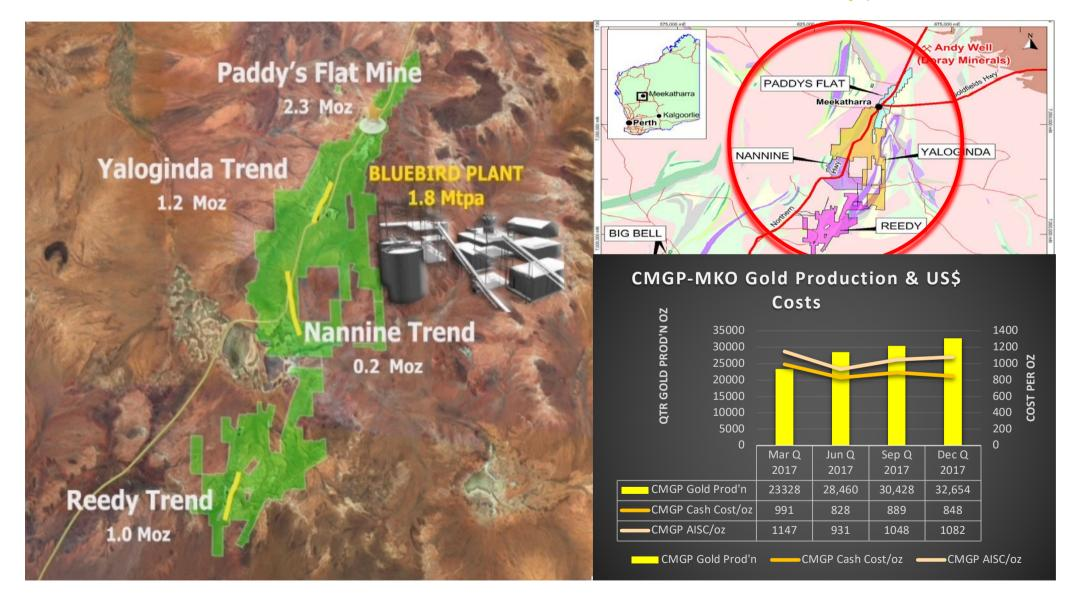
Operations Summary



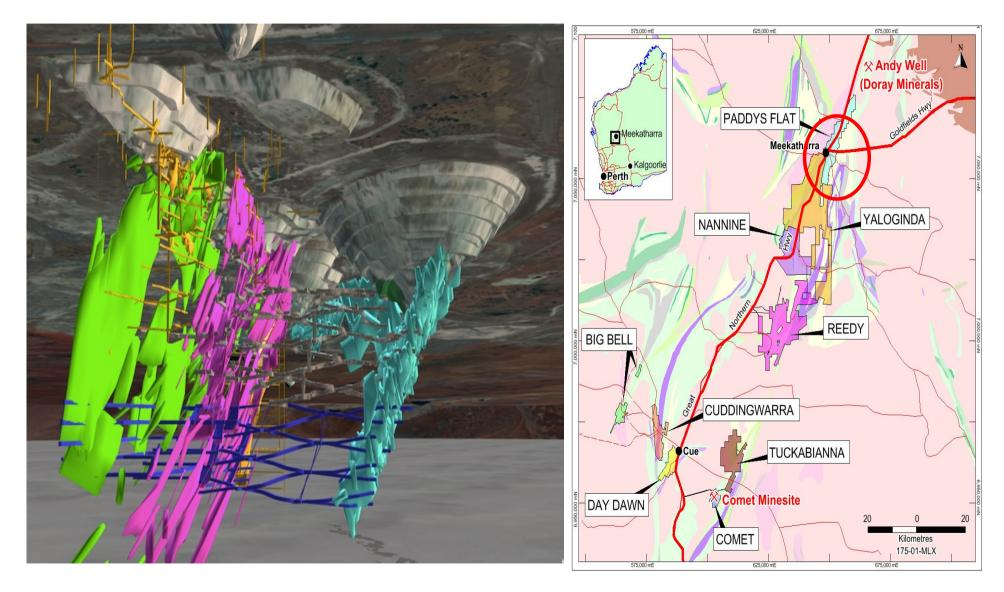






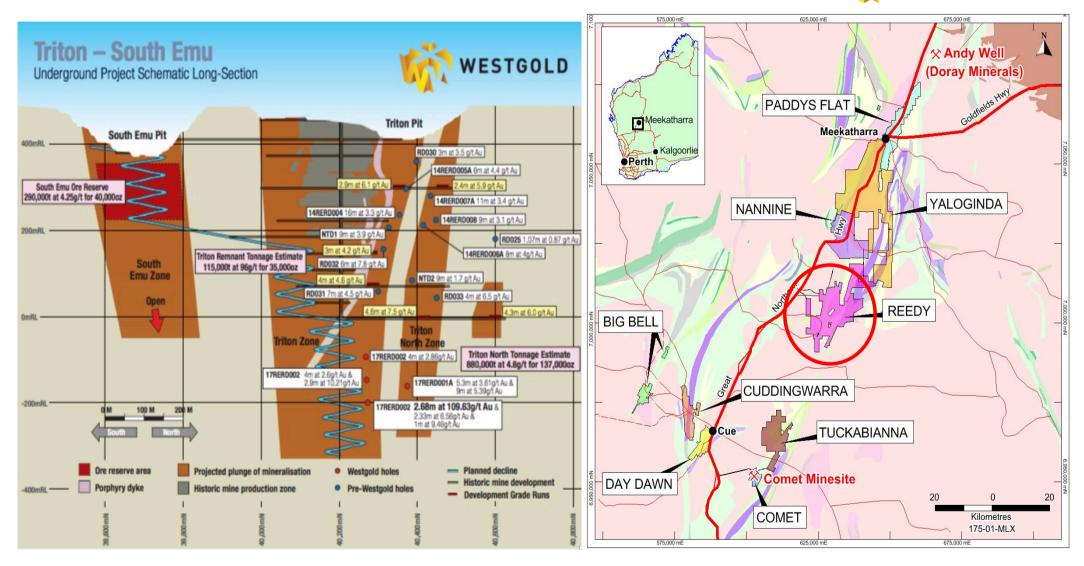






MGO (GMGP) - Reedy's – A second mining centre

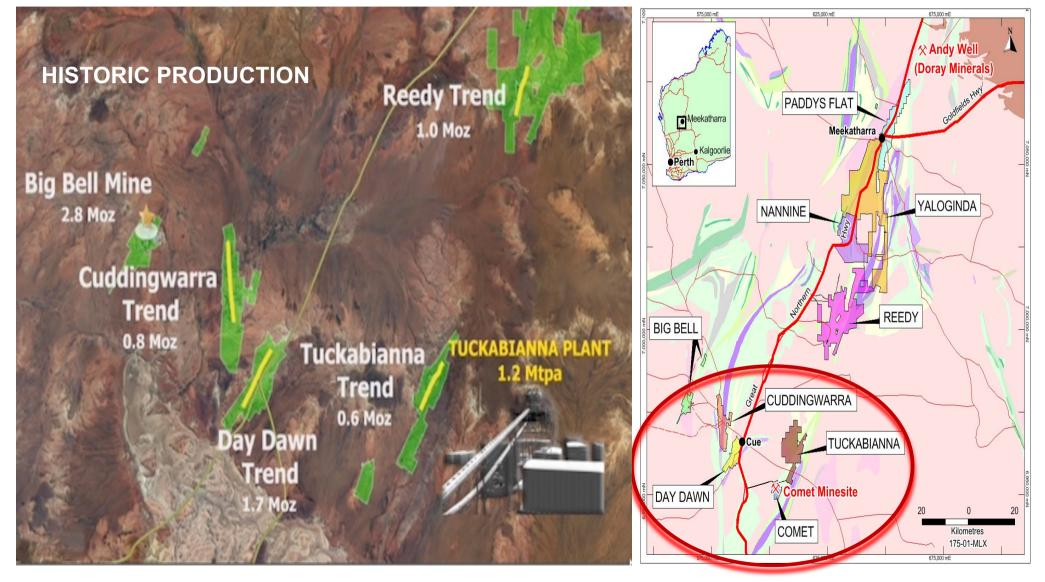




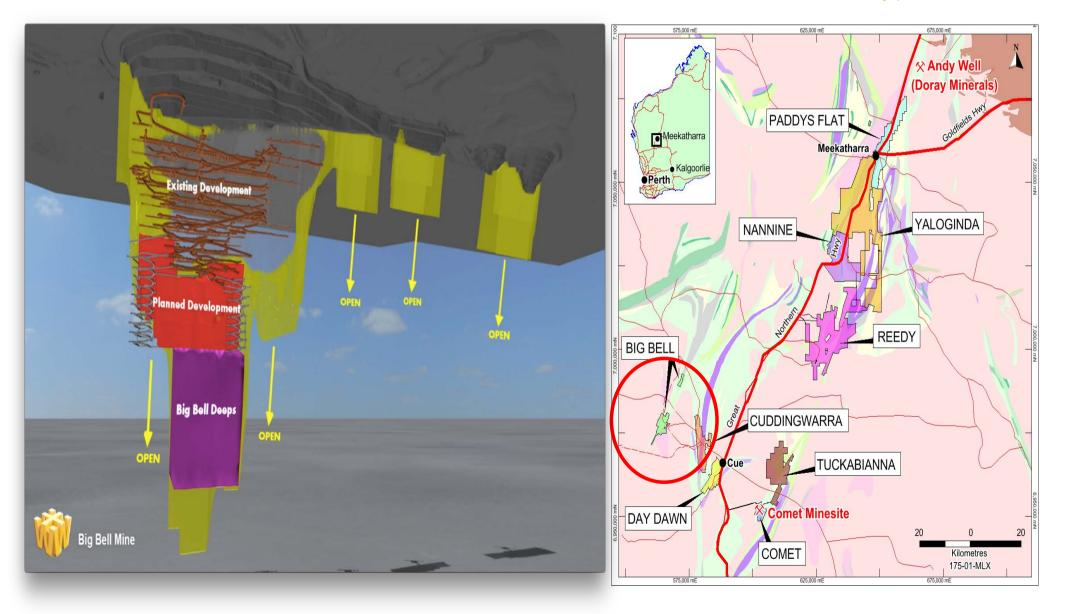
BMO Capital Markets - 27th Global Metals & Mining Conference 2018

CMGP – Cue Gold Operations

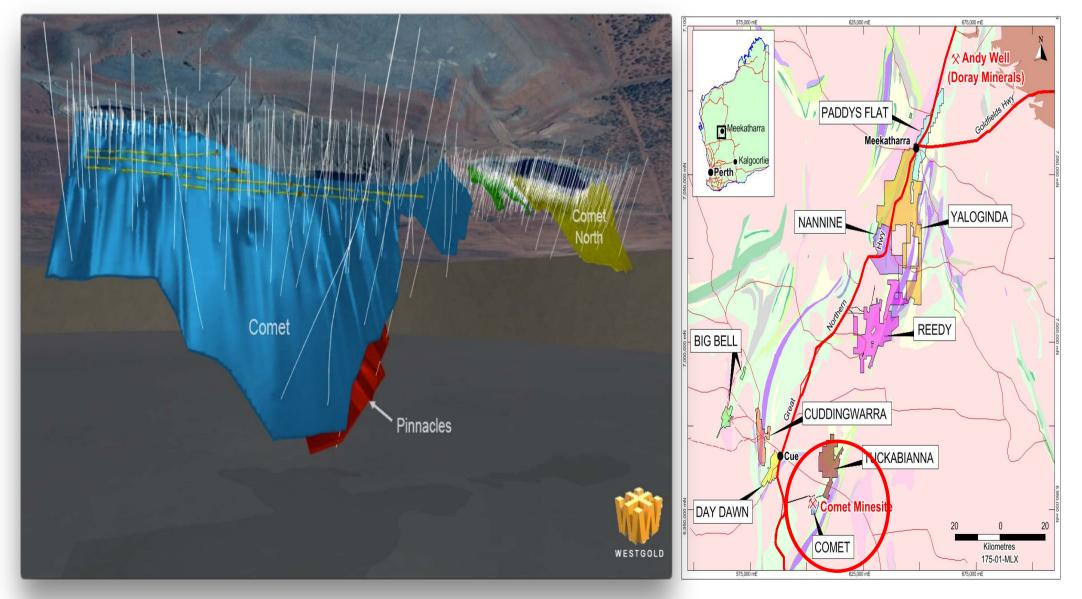








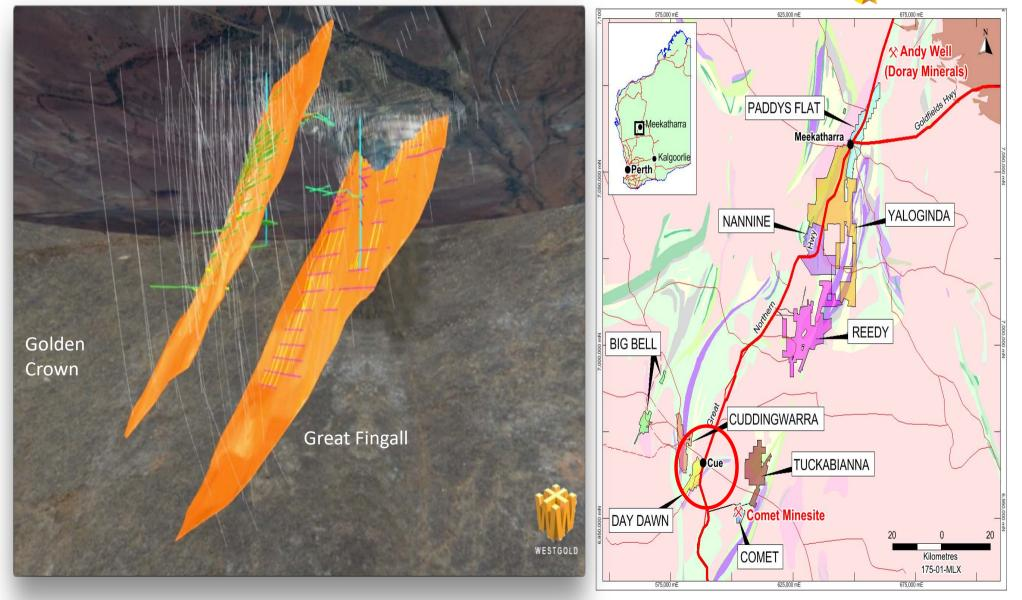




BMO Capital Markets - 27th Global Metals & Mining Conference 2018








BMO Capital Markets - 27th Global Metals & Mining Conference 2018





First half commissioned on LG producing:

16,246 oz's

Now into a production phase, with steady state output profile being:

Open Pit Ore Underground Ore 500,000tpa @ 1.7g/t 360,000 tpa @ 3.5g/t 140,000 tpa @ 1.0g/t

Annual Feed

1,000,000 @ 2.23 g/t

Recovered Oz (95%)

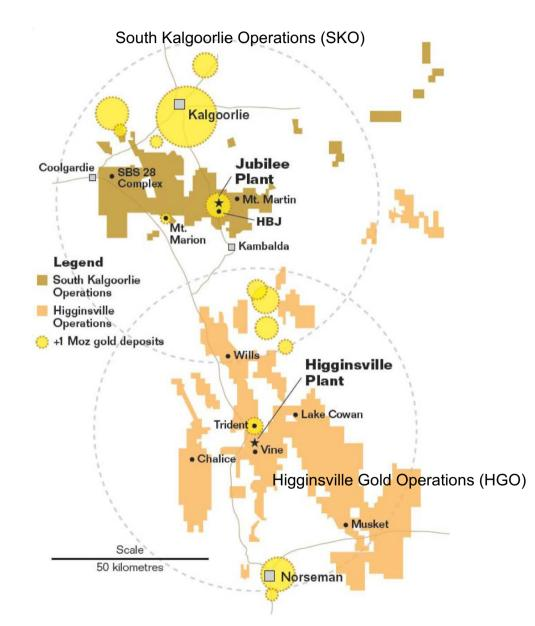
65-70,000 oz per annum



FGP Gold Production & US\$ Costs

Eastern Goldfields Projects







Jubilee Plant - 1.2 million tpa CIL



Higginsville Plant - 1.3 million tpa CIL

Higginsville Gold Operations





Production of 62,528 oz in CY 20162 Cash Cost of US\$1,045/oz, AISC of US\$1,180/oz

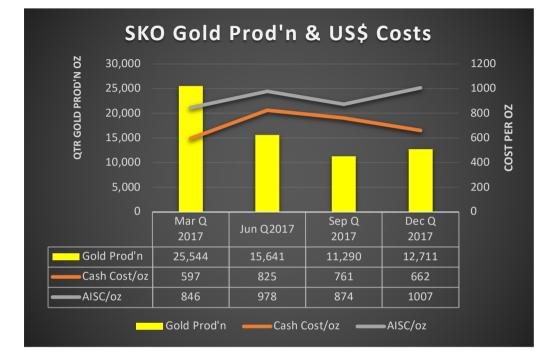
Steady State Production ~65,000oz per annum (unless plant upgrade commenced)





South Kalgoorlie Operations (SKO)





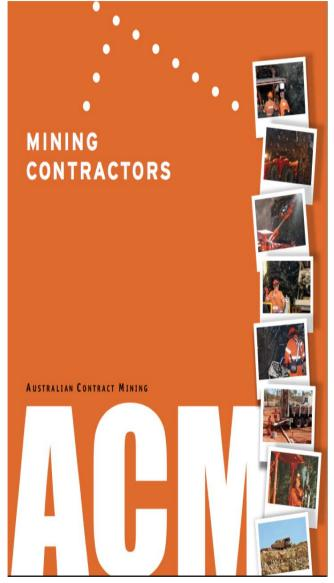
Production of 65,186 oz in CY2017 Cash Cost US \$713/oz, AISC US \$839/oz

Steady State Production - 60,000oz per annum (plus toll processing revenues)



Ahead of the game – Owner Operator





- The acquisition of Australian Contract Mining Private Specialist Underground Mining Contractor
- Lower our unit costs to the lowest possible.
- Have inherent flexibility to change and vary scopes of work.
- All the gear fleet and people to handle our expansions.
- A stronger balance sheet for external/third party works.
- Open Pit & Underground mechanized mining, raise and diamond drilling fleets.

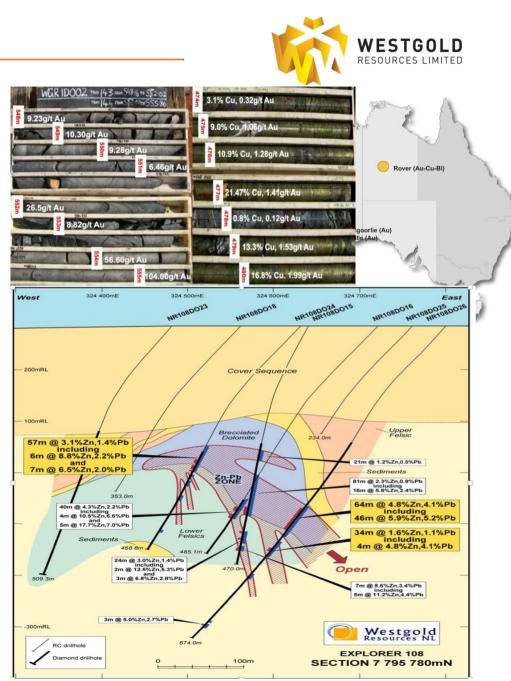


BMO Capital Markets - 27th Global Metals & Mining Conference 2018

Other Assets

• Rover Project (NT)

- High-grade Virgin IOCG deposit at Rover 1
- Virgin Pb-Zn-Ag discovery at Explorer 108
- Curiosity virgin discovery (11.7m @ 3.73%Pb, 4.86%Zn, 1.02g/t Au, 33g/t Ag) – (refer ASX:MLX 22/12/14)
- Dominant land Position in virgin field with numerous undrilled targets
- Warumpi Project (NT)
 - Grass Roots Exploration in West Arunta
 - Surface Gossan with up to 9.9% Cu,4.7% Zn, 120g/t Ag rock chips (refer ASX:MLX 22/12/14) at surface.
- Lithium Royalties & Exploration Titles (WA)
 - Mount Marion JV \$2/t mined & 1.5% of gross sales.
 - Buldania \$2/t mined & 1.5% of gross sales



Disclaimer



The information in this report that relates to Exploration Results and Mineral Resources and Ore Reserves is based on information compiled Mr Jake Russell B.Sc. (Hons) MAIG, Mr Paul Hucker B. Eng (Hons) MAIMM, and Anthony Buckingham B.Eng (Mining Engineering) MAusIMM. All have sufficient experience which is relevant to the styles of mineralisation and types of deposit under consideration and to the activities which they are undertaking to qualify as a Competent Person as defined in the 2012 Editions of the "Australasian Code for Reporting of Exploration Results, Mineral Resources and Ore Reserves (JORC 2012)". All consent to the inclusion in this report of the matters based on his information in the form and context in which it appears. All are full time senior employees of the Company and are eligible to, and may participate in short-term and long-term incentive plans of the Company as disclosed in its annual reports and disclosure documents.

Exploration and Production Target Statements

The information in this report that relates to exploration targets refers to targets that are conceptual in nature, where there has been insufficient exploration to define a Mineral Resource and it is uncertain if further exploration will result in the determination of a Mineral Resource. Production targets and mine designs are presented with the best of the knowledge and situation at this point in time and may change in the future.

General Disclaimer

This presentation has been prepared by Westgold Resources Limited ("Westgold" or the "Company"). It should not be considered as an offer or invitation or inducement to subscribe for or the purchase of any securities in the Company. This presentation contains forecasts and forward looking statements. Such forecasts, projections and information are not a guarantee of future performance, involve unknown risks and uncertainties. Actual results and developments may differ materially from those expressed or implied. Westgold has not audited or investigated the accuracy or completeness of the information, statements and opinions contained in this presentation. Accordingly, to the maximum extent permitted by applicable laws, Westgold makes no representation and can give no assurance, guarantee or warranty, express or implied, as to, and take no responsibility and assume no liability for, the authenticity, validity, accuracy, suitability or completeness of, or any errors in or omission, from any information, statement or opinion contained in this presentation.

This overview of Westgold does not purport to be all inclusive or to contain all information which its recipients may require in order to make an informed assessment of the Company's prospects. You should conduct your own investigation and perform your own analysis in order to satisfy yourself as to the accuracy and completeness of the information, statements and opinions contained in this presentation before making any investment decision.